Editorial Board - International Journal of Scientific & Technology Research

http://www.ijstr.org/editorial-board.php



10/09/2019, 9:17

Editorial Board - International Journal of Scientific & Technology Research



Dr. Mohammed Viquaruddin (India) Assistant Professor in Political Science, Deogiri College, Aurangabad

Dr. Fouad A Majeed (Iraq) Dept. of Physics College of Education for Pure Sciences University of Babylon

Ms. Siva Priya R (India) Assistant Lecturer College of Allied Health Sciences.GMU

Dr. Faizan Zaffar Kashoo (India) Lecturer, College Applied Medical Sciences, Department Of Physical Therapy and Health Rehabilitation, Al-Majmaah University Kingdom Of Saudi Arabia. Dr. Mohammad Israr (India) Principal - Balaji Engineering College, Junagadh Gujarat-362014

Prof. Laichand Dalai (India) Associate Professor in Botany. M.Sc. (Bot), M.Phil(Bot), Ph.D(Botany. Title-Biofertilizers-Macronutrients and Micronutrients).

S Nagakishore Bhavanam (India) Assistant Professor, University College of Engineering & Technology, Acharya Nagarjuna University,

Nazim Nariman (Iraq) Consultant Structural Engineer PhD in Computational Structural Mechanics / Bauhaus Universitat Weimar / Germany MSc in Structural Engineering / University Sains Malaysia / Malaysia BSc in Civil Engineering / Salahaddin University /

Govinda Bhandari (Nepal) Chief, Research and Training Environment Professionals Training and Research Department of Science and Technology Institute (EPTRI), Pvt. Ltd., Nepal

Prof. Piyush Kumar Pareek (India) B.E.,M.Tech,MISTE, (Ph.D)

Dr. Hiren C. Mandalia (India) Scientist In-charge (HOD) at Central Laboratory, Ahmedabad Municipal Corporation (AMC)

 Shadab Adam Pattekari (India)
 Dr.Laith Ahmed Najam (Iraq)

 Ph.D.,Mrtech [CSE], B.E. I.T. ASSISTANT PROFESOR INB.5c. Physics (1987), M.Sc. in Nuclear Physics (258 DEPT. Tatyasheb Kore Institute Of Institute of Explorements & Technology
 Univ.-IRAQ

Dr. Ajay Gupta (India) M.Sc., Ph.D, NET (CSIR) NET-ARS (A.S.R.B)

Prof. Rahul Mukherjee (India) H.O.D.(EC-Dept.) SAIT, Jabalpur

Bambang Eka Purnama (Indonesia)

Kamal Kant Hiran (Ghana) Ph.D*, M.Tech. Gold Medalist, B.E

Rajesh Duvvuru (India) Assistant Professor, Dept. of C.S.E, National Institute Of Technology, Jamshedpur

Dr. Fateh Mebarek-Oudina (Algeria) Assoc. Prof at Skikda University

Indra Narayan Shrestha (Nepal) Project Manager, Energize Nepal, School of Engineering, Kathmandu University(KU), Nepal

Meenakshi Priyadarshni (India) INSPIRE FELLOWSHIP (Government of India)

Dr. R. SathishKumar (India) Associate Professor - Electronics and Communication Engineering, Sri Venkateswara College of Engineering

Dr. Chandrashekhar Joshi (India) Ph.D. (Management), M. Phil, (1st class) , M.Com.(1st class) Engineering, Chon Buk National University, 664-14, 1Ga, Deok Jin-Dong, Jeonju, Chon Buk, 561-756, South Korea.

Dr Anupam Krishna (India) Asst. Prof., in Manipal University, TAPMI school of Business, Jaipur

M.A. Andrzej Klimczuk (Poland) Warsaw School of Economics, Collegium of Socio-Economics Ph.D. candidate

Dr. Haijian Shi (USA) Ph.D., P.E. 300 Lakeside Drive, Ste 220 Oakland, CA 94612

Dhananjai Verma (India) Geologist - Geological Survey of India, Gandhinagar, Gujarat

Mallikarjun C.Sarsamba (India) M. Tech. in Power Electronics, BE in Electronics & Communication

Dr. kulkarni Sunil Jayant (India) Asst Professo Datta Meghe College of Engg., Airoli, Navi Mumbai

Dr. Meenu Pandey (India) Associate Professor (Communication Skills) Lakshmi Narain College of Technology, Bhopal

Kalipindi Murali (India) K.Murali M.Tech.,M.Sc.,IAENG Asst Professor and Incharge HOD Dept of ECE vitw

Dr. N R Birasal (India) Associate Professor, Zoology Department, KLE Society's G H College

M. Vasim Babu (India) M.Vasim Babu M.E(Ph.D) AP/ECE,LMEC

http://www.ijstr.org/editorial-board.php

June 2018 Edition

May 2018 Edition April 2018 Edition March 2018 Edition February 2018 Edition January 2018 Edition December 2017 Edition November 2017 Edition October 2017 Edition September 2017 Edition August 2017 Edition July 2017 Edition June 2017 Edition May 2017 Edition April 2017 Edition March 2017 Edition February 2017 Edition January 2017 Edition December 2016 Edition November 2016 Edition October 2016 Edition September 2016 Edition August 2016 Edition July 2016 Edition June 2016 Edition May 2016 Edition April 2016 Edition March 2016 Edition February 2016 Edition January 2016 Edition December 2015 Edition November 2015 Edition October 2015 Edition September 2015 Edition August 2015 Edition July 2015 Edition June 2015 Edition May 2015 Edition April 2015 Edition March 2015 Edition February 2015 Edition January 2015 Edition

2 of 4

10/09/2019, 9:17

Editorial Board - International Journal of Scientific & Technology Research

Dr. V. Balaji (India)

 Prof. L Ramanan (India)
 Dr. Malik Muhammad Akhtar (Pakistan)

 Consultancy Services [Founder & CEO |Bangalore China University of Geosciences, Wuhan 388

 India
 Lumo Lu, Wuhan 430074, Hubei Province, China

 PRC
 PRC

Dr. YariFard Rasool (China) Rasool YariFard, PhD. in Accounting, Wuhan University of Technology, Wuhan, China.

Seyedardalan ASHRAFZADEH (New Zealand) Biotech. PhD Candidate School of Biological Sciences University of Canterbury, New Zealand

R. Ranjithkumar (India) M.Sc., (Ph.D), Research Scholar, Department of Biotechnology, Dr.N.G.P. Arts and Science College, Coimbatore-48, Tamilnadu

 Kundan Lal Verma (India)
 Y. Ravindra Reddy (India)

 Asst. BDM, Professional Imaging Inc., New Delhi;
 Associate Professor, Teegala Ram Reddy College

 Founder, Ujjawal Research Group; Member, NASA of Pharmacy, Meerpet, Saroornagar, Hyderabad.
 NAP Researcher Groum
 MATB Researchers Group.

 Dr. C. Jaya Subba Reddy (India)
 Ameenulla J Ali (India)

 Senior Assistant Professor, Dept. of Mathematics, S. V. University, Tirupati-517502, Andhra Pradesh India
 PhD in Wireless Communications (Electrica E Centronics Engineering) (Expected Dec-2015)

Kajal V. Rupapara (India) Junior Research Fellow: Main Dry Farming Research Station, Junagadh Agriculture University, Targhadia, Rajkot.

Mohammad Sadegh Mirzaei (Iran) Asst Prof. University of Applied Science and Technology, Fars, Iran

Dr. Rey S. Guevarra (Muntinlupa) Professional Diploma leading to Doctor of Philosophy in Mathematics Education; Centro Escolar University

Naveen Mani Tripathi (India) Research Scientist in Ben-Gurion University of The Negev, Israel

M. Selvaganapathy (India) Assistant Professor in CK COLLEGE OF ENGINEERING & TECHNOLOGY, CUDDALORE

J. Deny (India) M. Tech in Digital Communication and Network Engineering in Kalasalingam University, Krishnankoil

Dr. Abdul Aziz Khan (India) Director/Principal, Rajeev Gandhi Proudyogiki Mahavidyalaya

Ryhanul Ebad (KSA) (1). Lecturer, Department of Computer & Information, Jazan University, Jazan, KSA. (2). Consultant and Advisor, Vice President for Academic Affairs, Jazan University, Jazan, KSA

Dr. Ashish Kr. Luhach (India) Associate Professor at Lovely Professional University, Jalandhar, Punjab. India

Dr. K.V.V.N.S. Sundari Kameswari (India) Assistant Professor with IMS Engineering College, Ghaziabad, UP

Shatrunjai Pratap Singh (USA) Senior Data Scientist Consultant, Advanced Analytics, John Hancock Insurance, Boston, MA

Dr. S.R.Boselin Prabhu (India) VSB College of Engineering Technical Campus, Coimbatore

Dr. Sridevi T.R. (India) Ideal Homes layout R R Nagar, Bangalore South, India

G. Komarasamy (India) G. Komarasamy, M. E. (Ph. D)., Assistant Professor-Senior Grade, Department of Computer Science & Engineering, Bannari Amman Institute of Technology, Sathyamangalam.

Kavin Rajagopal (India) ASSISTANT PROFESSOR(EEE DEPT) EXCEL COLLEGE OF ENGINEERING & TECHNOLOGY KOMARAPALAYAM

Sakshee Gupta (India) PhD (Medical Microbiology): From Deptt. Of Microbiology, SMS Medical college, Jaipur

Dr. Mahyar Taghizadeh Nouie (Iran) Doctor of Philosophy, Applied Mathematics (Optimal Control and Optimization), Ferdowsi University of Mashhad, Iran

Dr Palanivel Sathishkumar (Malaysia) M.Sc., M.Phil., Ph.D., Researcher: Institute of Environmental and Water Resource Management, Universiti Teknologi Malaysia, Johor Bahru, Malaysia

Dr. Shuchitangshu Chatterjee (India) Dy. General Manager - I/c (R&D), R & D Division, MECON Ltd

Mr. G. Aswan Kumar (India) B.E., M.Tech., MIEEE., MASEE, Dept. of Electronics & Communication Engineering, Baba Institute of Technology and Sciences, Visakhapatnam-48, Andhra Pradesh, India

Dr. Aakash Shah (India) Junior Resident (Orthodontics) Department of Orthodontics and Dentofacial Orthopedics, K.M. Shah Dental College and Hospital, Vadodara, Gujarat, India

Egbuna Chukwuebuka (Nigeria) Quality Control Analyst; New Divine Favour Pharmaceutical Industry Limited, Akuzor, Nkpor, Anambra State

Dr. Sonam Mittal (India) Associate Professor in the Dept of Computer Science & Information Technology in BK Birla Institute of Engineering & Technology, Pilani

http://www.ijstr.org/editorial-board.php

December 2014 Edition November 2014 Edition

October 2014 Edition September 2014 Edition August 2014 Edition July 2014 Edition June 2014 Edition May 2014 Edition April 2014 Edition March 2014 Edition February 2014 Edition January 2014 Edition December 2013 Edition November 2013 Edition October 2013 Edition September 2013 Edition August 2013 Edition July 2013 Edition June 2013 Edition May 2013 Edition April 2013 Edition March 2013 Edition February 2013 Edition January 2013 Edition December 2012 Edition November 2012 Edition October 2012 Edition September 2012 Edition August 2012 Edition July 2012 Edition June 2012 Edition May 2012 Edition April 2012 Edition March 2012 Edition February 2012 Edition

Table of contents and Abstracts

Volume 8 - Issue 9, September 2019 Edition

All listed papers are published after full consent of respective author or co-author(s). For any discussion on research subject or research matter, the reader should directly contact to undersigned authors.

Terms and Conditions

Mathematics Encyclopedia Media As Android Based Learning

RirinDwi Agustin, Mika Ambarawati, IKIP Budi Utomo, Malang, Indonesia

This research aims to: (1) create a mathematics Encyclopedia product for junior high schools, and (2) Determine the feasibility of a mathematical encyclopedia. Android can be used for various functions, one of which is for learning media. However, there are still few androids that are used by users, especially junior high school students for learning media. The stages of the research carried out refer to the ADDIE development model covering Analysis, Design, Development, Implementation, and Evaluation. The stages of the research that have been carried out are the analysis phase (goal analysis, curriculum and material analysis, analysis of the ability level and characteristics of the target users). Design (design of the items to be presented, preparation of material, preparation of material delivery flow in the form of flowcharts, making media storyboards, and the collection of materials needed in media development). Development (media making), implementation (assessment by media experts, material experts, and field practitioners as well as conducting limited trials), and evaluations (evaluations of developed media, done during the previous four stages). The subjects involved 21 students of class VIII as respondents. Feasibility test results were obtained 95% for media experts, 90% for material experts, 80% for field practitioners, and 83% for target users.

[View Full Paper]

1-4

Factors Affecting The Timeliness Of The Medical Equipment Procurement Process - A Study At The Regional Directorate Of Health Services (RDHS) In Gampaha, Sri Lanka

Dr. NilanthiPathirana, Dr. G S K Dharmarathne, Dr. D M J B Dissanayake

Procurement is recognised as a wider term than the mere purchasing of materials or services, based on specific requirements. Procedures and systems related to the procurement process does differ based on different countries, governments, sectors, organisations etc. but general consensus is that, the adopted process involves three (3) main stages identified as planning, purchasing and contract management. In the Sri Lankan health sector too, these key stages are prevalent in the procurement of medical equipment however, various concerns have arisen with regard to the timeliness of the current processes. Therefore, the objective of this study was to find out the factors affecting the timeliness of the medical equipment procurement process in the government health situations under the purview of the Regional Directorate of Health Services (RDHS) in Gampaha, Sri Lanka. This was a descriptive study done based on information gathered for the period of 2014/2015 related to the procurement activities of medical equipment at RDHS, Gampaha which, is the main health service provider for the second highest populated district in Sri Lanka. Two components were identified for the study and the first component was to obtain information of the procurement process from key stakeholders through self-administered questionnaire and informal interviews which, was more qualitative based. Second component was to scrutinise procurement records of medical equipment purchased in years 2014 and 2015, using structured fact sheets to gather necessary quantitative data. A total of 78 state sector health institutions are under the purview of RDHS, Gampaha and the officers at the Planning unit, Biomedical Engineering unit and Accounts branch are involved in buying the required medical equipment. Total study population was 65 and a heterogeneous sample of 28 individuals comprising of different categories of stakeholders were selected as respondents for the questionnaire to identify the qualitative aspect of the factors affecting the timeliness of the procurement process. Based on a total sample of 245 equipment categories a sample of 243 records were identified to obtain data of purchases done in 2014 and 2015. This study revealed that, several factors were affecting the orderliness and timely procurement of the requested medical equipment at three (3) key sub stages namely, (1) approvals; (2) equipment receiving and (3) technical evaluation of the process adopted by the officials at the RDHS in Gampaha. Some of the major influencing matters were, significantly a longer time period taken in the approval stage, unwarranted delays by the suppliers and also the issues relevant to the Technical Committee s evaluation process. Whilst conducting this study, the researcher did obtain the candid opinion of the respondents in improving the overall process and ten (10) suggestions have been made for consideration, based on the analysis of collected data as well. It can be concluded that, greater consensus among all stakeholders along with stringent government guidelines, would enhance the efficiency of the medical equipment procurement process in the state health sector institutions in Sri Lanka.

[View Full Paper]

5-11

The Impact Of Spillover And Spatial Interaction Of Growth Center Metropolitan &MAMMINASATA" In South Sulawesi, Indonesia

Basri Bado, Syamsu Alam, Ahmad Idris, Saparuddin

This paper aims to (1) Determine the existence of central growth areas and support regions in the Mamminasata metropolitan area using scalogram analysis and centrality index. (2) Detect the amount of the interaction value between the supporting regions and the central growth area using gravity analysis. (3) To Know the effect of growth overflow between the growth centers and support regions using the intersection of the sides and corners of the region through the local index Moran and Moran scatterplot in spatial autocorrelation. The results of this paper show that (1) Makassar City as a growth centers with a hierarchy of 991.60; Maros, Gowa and Takalar Regencies with hierarchy each levels of 558.30, 591.60, and 558.30. The three districts are support regions in the Mamminasata metropolitan area. (2) The sequence of interactions to the city of Makassar with the total index of each district. Gowa (636) pull power I. Maros Regency (89) with pull power II, Takalar Regency (15) with pull power III. The city of Makassar is in quadrant II, while the three districts are supporting regions in quadrant IV. Makassar City has a negative growth effect or absorptive effect on the three supported districts in the period 2002-2016.

[View Full Paper]

2030-2035

Optimisation Of The Production Parameters Of Delonix Regia Methyl Ester Using Box- Behnken Design

Adejumo, B. A, Agboola, J. B, Orhevba, B. A, Obasa, P. A, Simeon, M. I

The optimisation of the production parameters of Delonix regia ester was carried out with the view to establish the parameters for the production of optimum methyl ester yield from Delonix regia seed oil. The effects of reaction temperature, reaction time, alcohol: oil molar ratio and catalyst concentration as well as it interaction effects on the yield of methyl ester was investigated using the response surface methodology Box-behnken design. Data obtained were analyzed statistically using Design expect 9.0 statistical package to determine the response model, surface respond analysis of variance (ANOVA). The data collected from optimization of the reaction process was fitted to model. The results showed that the percentage yield in term of reaction temperature, time, molar ratio, concentration and interaction temperature and reaction time were significant ($p \le 0.05$) while the lack of fit F-value for the Delonix regia methyl ester yield response showed that it was not significant ($p \le 0.05$) relative to the pure error. This indicates that all the models predicted for methyl ester yield response were adequate. Regression models for data on response methyl ester yield were significant ($p \le 0.05$) with satisfactory R2 value of 0.829. The boundaries of the design intergalactic of methyl ester yield have the lowest value at 72 % within the process range of 40 0C to 56 0C for Temperature, 30 to 53 minutes for Reaction time, for all production processes while the highest of 90.21 % with the process boundary range of 55 to 60 OC for A: Temperature, 40 to 60 minutes reaction time. The optimization solution gave the process conditions for each process factors at the highest desirability prediction of 0.642 as best reaction temperature of 53.200C and the reaction time of 60 minutes, alcohol: oil molar ratio of 2:1 and catalyst concentration of 0.69% when the set goal is based on the physic-thermal properties of produced methyl ester. [View Full Paper]

2036-2043

Workers In The Namlea Market

Riki Bugis, Said Abdurahman Assagaf, Abdussabar Polanunu, Edy Said Ningkeula, Wilda Fesanrey, Lukman Ismail, M Chairul Basrun Umanailo

Rongo-Rongo is a woman who is thinking of goods in the market Namlea Buru District. As a service provider of the goods, Rongo-Rongo will assume every item purchased by consumers and deliver where the consumer is shopping. Work with full risk and susceptible to health elements does not prevent them to continue activities and actions that are carried out to be a woman's existence in fulfilling the needs of the family economy. This research is a qualitative study aimed at describing the existence of Rongo-Rongo in fulfilling household needs. The research location is focused on Karang Jaya Village, Namlea Market and Namlea Terminal with consideration of informant activity scope. The number of informers interviewed 25 people, 15 Rongo-Rongo, 1 Market manager, 1 Terminal manager, 3 community leaders, 3 members of the Rongo-Rongo family and 2 village apparatus. Analytical techniques used to follow the concept of Miles and Huberman where activities in the analysis of qualitative data are conducted interactively and continuously. The results showed that the existence of Rongo-Rongo becomes the main pillar in the source of household livelihood, efforts to fulfill the needs of the household is done by prioritizing physical strength without thinking of bad risk to health. In addition, to cover the shortage of needs rongo-Rongo also doing activities outside the main work is by clearing shops or providing clean laundry services and processing agricultural products.

[View Full Paper]

2044-2047

DSS For Scholarship Recipients Using The Fuzzy C-Means Clustering Integrated With The Simple Additive Weighting Method

Nunik Destria Arianti, Sardjoeni Moedjiono

Determination of scholarship recipients is a very subjective and complicated thing to do without using information systems. Therefore, this paper presents the development of a decision support system for determining scholarship recipients using the fuzzy c-means clustering (FCM) method with the integrated, simple additive weighting method conducted at the College of Technology Nusa Putra. The assessment is conducted by determining the grouping, which then calculates the XB (Xie-Beni) index for each cluster that has been formed. From these calculations, it is known which group is the best that can be used as an alternative for decision making. The ranking process of each cluster determines the optimal option of the best prospective student scholarship recipients. The results of this study indicate that scholarship recipients at the College of Technology Nusa Putra are more objective and make more precise and efficient decisions.

[View Full Paper]

2048-2050

ISSK- An Integrated Self Service Kiosk For Health Monitoring And Management

N. Komal Kumar, Dr. R. Bhavani, Dr. A. Mohan, D. Vigneswari

India has a huge population of around 1.35 billion people. 80% of India lacks in health infrastructure, medical manpower and other health resources. Approximately 40% of the Population suffers from lifestyle-related diseases (Non Communicable disease NCD) like Hypertension, Diabetes, Obesity, Low nutrition, cardiovascular diseases, and Chronic Respiratory problems. The aim of our work is to provide effortless scalable preventive care solution by keeping tracking of few vitals medical parameters like Blood Pressure (BP), BMC, Body Mass Index (BMI), Electrocardiogram (EKG), Pulse and Weight. FDA compliant test measurements with high test accuracy and sensitivity to measure your vitals in the quickest and most efficient way. A network of easy screening healthcare kiosks all around the Country, log in from anywhere, any-time, and keep control of your health. No more paper records all over the country. Your personal health records and data all in one place.

[View Full Paper]

2388-2393

©2024 International Journal of Scientific & Technology Research (ISSN 2277-8616) Privacy Policy | Terms & Conditions

Optimisation Of The Production Parameters Of Delonix Regia Methyl Ester Using Box- Behnken Design

Adejumo, B. A, Agboola, J. B, Orhevba, B. A, Obasa, P. A, Simeon, M. I

Abstract: The optimisation of the production parameters of *Delonix regia* ester was carried out with the view to establish the parameters for the production of optimum methyl ester yield from *Delonix regia* seed oil. The effects of reaction temperature, reaction time, alcohol: oil molar ratio and catalyst concentration as well as it interaction effects on the yield of methyl ester was investigated using the response surface methodology Boxbehnken design. Data obtained were analyzed statistically using Design expect 9.0 statistical package to determine the response model, surface respond analysis of variance (ANOVA). The data collected from optimization of the reaction process was fitted to model. The results showed that the percentage yield in term of reaction temperature, time, molar ratio, concentration and interaction temperature and reaction time were significant ($p \le 0.05$) while the lack of fit F-value for the *Delonix regia* methyl ester yield response showed that it was not significant ($p \le 0.05$) with the models predicted for methyl ester yield response were adequate. Regression models for data on response methyl ester yield were significant ($p \le 0.05$) with satisfactory R^2 value of 0.829. The boundaries of the design intergalactic of methyl ester yield have the lowest value at 72 % within the process range of 40 °C to 56 °C for Temperature, 30 to 53 minutes for Reaction time, for all production processes while the highest of 90.21 % with the process factors at the highest desirability prediction of 0.642 as best reaction temperature of 53.20°C and the reaction time of 60 minutes, alcohol: oil molar ratio of 2:1 and catalyst concentration of 0.69% when the set goal is based on the physic-thermal properties of produced methyl ester.

Keywords: Alcohol, Catalyst, Delonix regia, methyl ester, temperature, time

1.0 INTRODUCTION

The problem of continuous fossil fuel depletion and environmental pollution is of great concern all over the world [1], [2], [3], [4]. The excessive use of fossil fuel globally has resulted in environmental degradation such as the green house effect, ozone layer depletion, climate change, acid rain among others [5], [6], [1]. The possible solution to this worldwide petroleum problem is the use of biodegradable product. A lot of research has been carried out to produce environmentally friendly alternative sources of energy to replace the fossil fuel [7], [8], [9], [10]. Biofuels produced from food crops and seed oil that can be used as an alternative to fossil fuel has been reported. Biofuels are solid, liquid or gaseous fuel produced from biorenewable feedstock [8], [11]. Liquid biofuels are potential and important replacement for the fossil fuel; the major biofuels are bioethanol and biodiesel [12]. Biofuel are none polluting, environmentally friendly, locally available sustainable and security of continuous supply and many benefits for the economy and consumers [12], [13], [9], [14], [15].

Biodiesel is considered as relevant technology for developing and industrialised countries [16], [17]. It has been reported that biodiesel is far more soluble than petroleum diesel enabling marine animal to survive higher concentration than petroleum fuel if spill occurs [18], [19]. Biodiesel results in lower emission of most pollutants relative to diesel [20]. The various products of vegetable oil and its mixtures with diesel have been used as alternative for fossil fuel [15], [16]. It has been reported that for vegetable oils or its mixture used, there is the need to modify the engine due to its unsuitable properties such as the ignition qualities and viscosity [16], [17] or to process the oil so as to modify its undesirable properties [18], [19]. The process by which these undesirable characteristics of vegetable oil can be modified to make it suitable for use in existing diesel engines is called

2036

^{1.} Adejumo, B. A is a lecturer in the Department of Agricultural and Bioresources Engineering, Federal University of Technology, Minna, Niger State

^{2:} Agboola, J. B is a lecturer in the Department of Material and Metallurgy Engineering, Federal University of Technology, Minna, Niger State

^{3.} Orhevba, B. A, is a lecturer in the Department of Agricultural and Bioresources Engineering, Federal University of Technology, Minna, Niger State

^{4.} Obasa, P. A, is a Senior Technical officer in the Department of Agricultural and Bioresources Engineering, Federal University of Technology, Minna, Niger State

^{5.} Simeon, M. I is a Postgraduate student in the Department of Agricultural IJSTR©2019

esterification [19]. Esterification process is carried out when oil has high FFA; the process is done by the use of acid catalyst and alcohol with the aid of vacuum distillation and stirring over a period of time in a reactor [20]. Transesterification process is the process of producing ester, by using alkaline catalyst and alcohol for the reaction process. Production of ester requires good separation techniques during production process in order to prevent chemical bond chain brake, the process separate glycerol and ester. Ester separation can simply be done by the use of separating funnel [21], [22]. However, the use of vegetable oil for the production of biodiesel has not economical due to the high competition for its use for human consumption and cost of production, hence the need to use non edible oil. In an attempt to reduce the cost of biodiesel, various researches has been carried out using seed oil such as jatropha, coconut, bitter almond, palm oil, soybean, citrus seed, peanut, Delonix regia etc [16], [18], [20], [22], [23], [24], [25], [26], [27], [28], [29], [30]. The factors that influence the yield of biodiesel are the catalyst concentration, alcohol: oil molar ratio, reaction temperature and time. Hence the aim of this work is to optimise the reaction process in the production of biodiesel from Delonix regia seed oil with a view to increase desirable quality biodiesel yield.

2.0 MATERIALS AND METHODS

The *Delonix regia* seed oil was filtered using a cartilage filter to remove debris and the oil was heated at 100°C for 1hour in order to remove any water molecules. The oil was then cooled and stored in sealed plastic bottles until required. The esterification process was carried out using two litre (2L) of *Delonix regia* oil which was measured and transfer into a beaker. Five hundred millimetre of (500 ml) methanol and ten millilitre (10ml) (5 % v/v) sulphuric acid were measured and mixed in a beaker. The temperature of the oil was raised to 55°C via hot plate after which the methanol-acid mixture was added. Mechanical stirrer set at 300 rpm was inserted into the beaker containing the mixture and the reaction temperature was maintained at 50°C. After 30 minutes of reaction time, the product was poured into a separating funnel and allowed to settle for 12 hours after which two separate layers were obtained [19], [20], [28]. Separation and washing of the top layer was done with warm water. The process was repeated for all the oil samples. Transesterification of esterified *Delonix regia* seed oil was conceded with methanol in the presence of catalyst (KOH) [24], [25], [29], [22]. Reactions were conducted in batches at different Temperature, Time, Alcohol: Oil molar ratio and Catalyst Concentration based on the experimental design matrix (Table 1).

Table 1. Experimental design for the optimization of theTransesterification reaction process for biodiesel production

9				~	•
	Runs	А	В	С	D
	1	60	45	5	1.00
	2	60	45	8	0.75
	3	60	45	5	0.50
	4	50	45	2	0.50
	5	50	45	5	0.75
	6	40	60	5	0.75
	7	50	60	2	0.75
	8	40	45	8	0.75
	9	60	30	5	0.75
	10	50	45	5	0.75
	11	50	45	5	0.75
	12	50	45	8	0.50
	13	50	45	5	0.75
	14	40	45	5	1.00
	15	50	45	5	0.75
	16	50	60	5	0.50
	17	50	30	8	0.75
	18	40	30	5	0.75
	19	50	30	2	0.75
	20	50	30	5	1.00
	21	50	60	8	0.75
	22	40	45	5	0.50
	23	50	45	2	1.00
	24	50	30	5	0.50
	25	60	60	5	0.75
	26	40	45	2	0.75
	27	50	60	5	1.00
	28	60	45	2	0.75
	29	50	45	8	1.00

Where:

A= Factor 1: Temperature (°C)

B = Factor 2: Time (Minutes)

C = Factor 3: Alcohol:oil (Molar ratio)

F = Factor 4: catalyst concentraion (%)

This mixture was poured into the reactor and placed on an electric mixer and mechanical stirrer. The stirring speed was maintained at 300rpm. After the reaction process the contents were allowed to cool at ambient air condition. This reactant was then poured into a separating funnel and separation was allowed to take place under gravity for 12hours. The Delonix regia methyl ester which is the biodiesel was found floating on top while the denser glycerine, excess alcohol, catalyst, impurities and traces of un-reacted oils settled at the bottom of the funnel. All experiments were carried out using the response surface methodology, Box-behnken experimental design. Data obtained were analyzed statistically using Design expect 9.0 statistical package to determine the response model, surface respond analysis of variance (ANOVA). The data collected from optimization of the reaction process was fitted to model. Developed model from the factor interaction and model validation was analysed. In establishing a model for a particular process, Y = $\beta_0 + \beta x_1 + \beta x_2 + \beta x_1 x + \beta x_1^2 + \beta x_2^2 + \beta x_1^2 x_2$ + $\beta x_1 x_2^2$ + βx_1^3 + βx_2^3 + £. The validity of that model in predicting the output of a process is essential as its relevance depends to a large extent on its accuracy. In this study, the validity of Response Surface Methodology (RSM) as a modelling and optimization tool is determined by developing linear, two factor interactions, quadratic, cubic models to show a model that best fit the experimental result by conducting robustness test using R-square value (R²), Adjustable Rsquare, Root Mean Square Error, Predicted R-square value, Adequate Precision, Predicted Residual Sum Square (PRESS) and Coefficient of Variation %.

3.0 RESULTS AND DISCUSSION

The results of the percentage methyl ester yield from *Delonix regia* seed oil as influenced by the processing parameters of

temperature, time, alcohol:oil molar ratio and catalyst concentration are as presened in Table 2. The highest yield of methyl ester yield of 90.21% was obtained when produced at 50°C, 60minutes, 8:1 alcohol:oil molar ratio and 0.75% catalyst concentration while the lowest yield of 72.30% was obtained at 50°C, 45 minutes, 2:1 alcohol:oil molar ratio and 1.00% catalyst concentration.

 Table 2: Delonnix regia Methyl ester yield as influenced by

 production parameters

production parameters						
Runs	Α	В	С	D	%yield	
1	60	45	5:1	1.00	73.80	
2	60	45	8:1	0.75	82.00	
3	60	45	5:1	0.50	78.00	
4	50	45	2:1	0.50	76.91	
5	50	45	5:1	0.75	78.54	
6	40	60	5:1	0.75	82.00	
7	50	60	2:1	0.75	80.40	
8	40	45	8:1	0.75	74.31	
9	60	30	5:1	0.75	84.00	
10	50	45	5:1	0.75	78.00	
11	50	45	5:1	0.75	83.40	
12	50	45	8:1	0.5	81.00	
13	50	45	5:1	0.75	78.80	
14	40	45	5:1	1.00	72.00	
15	50	45	5:1	0.75	77.90	
16	50	60	5:1	0.50	86.30	
17	50	30	8:1	0.75	78.00	
18	40	30	5:1	0.75	72.81	
19	50	30	2:1	0.75	74.00	
20	50	30	5:1	1.00	76.90	
21	50	60	8:1	0.75	90.21	
22	40	45	5:1	0.50	74.80	
23	50	45	2:1	1.00	72.30	
24	50	30	5:1	0.50	75.00	
25	60	60	5:1	0.75	89.20	
26	40	45	2:1	0.75	72.50	
27	50	60	5:1	1.00	87.20	
28	60	45	2:1	0.75	84.13	
29	50	45	8:1	1.00	79.38	

Where:

A= Factor 1: Temperature (°C)

B = Factor 2: Time (Minutes)

- C = Factor 3: Alcohol:oil (Molar ratio)
- F = Factor 4: catalyst concentraion (%)

The quadratic regression coefficient was obtained by engaging a least squares method technique to predict quadratic polynomial models for the Delonix regia methyl ester percentage yield (%). The yield% process term of reaction temperature, time, molar ratio, concentration and interaction terms of reaction temperature and reaction time were significant ($p \le 0.05$) while the lack of fit F-value for the Delonix regia methyl ester yield response showed that it was not significant ($p \le 0.05$) relative to the pure error. This indicates that all the models predicted for the Y response were adequate. Regression models for data on response methyl ester yield were significant ($p \le 0.05$) with satisfactory R^2 value of 0.829, however, the model was significant. The Response Surface Methodology (RSM) was carried out using the Boxbehnken design. The Box-behnken design is one of the best ways of evaluating the relationships between responses, variables and interactions that exist by duplicating for every combination of categorical factor levels. The relationships between independent and dependent variables are shown in the three-dimensional-representation as response surfaces Figure 1 and in a contour plot Figure 2, curves of equal response values are drawn on a plane whose coordinates represent the levels of the independent factors. Each contour represents a specific value for the height of the surface above the plane defined for combination of the levels of the factors. Therefore, different surface height values enable one to focus attention on the levels of the factors at which changes in the surface height occur in the experiment. The variable response based on the Response Surface Quadratic Model terms that are statistically significant are as plotted in Figure 1. The plot shows interaction A: Temperature, B: Reaction time, while holding Oil-Alcohol molar ratio at 5:1 and Catalyst concentration at a constant level of 0.75%. The boundaries of the design intergalactic of methyl ester yield have the lowest

value at 72 % within the process range of 40 °C to 56 °C for A: Temperature, 30 to 53 minutes for B: Reaction time, for all production processes while the highest *Delonix regia* methyl ester produced at 90.21 % with the process boundary range of 55 to 60 °C for A: Temperature, 40 to 60 minutes reaction time (Figure 2). The other factors of interaction showed lower *Delonix regia* methyl ester yield responds boundary plots Figures 3 to Figure7 except the factor interaction of time and alcohol:oil (molar ratio) (Figure 5) which showed the boundary to achieve high yield of *Delonix ragia* methyl ester yield at 52.50 to 60 minutes reaction time with molar ratio of 5:1 to 6:1 which is similar to previous studies carried out on some non-edible seed oil [19], [22], [28], [29].

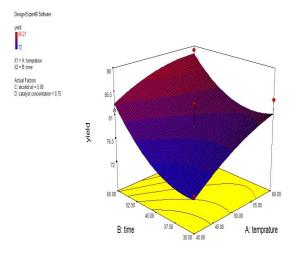


Figure 1: 3-D response surface plot of temperature and time effect on Delonix regia methyl ester yield.

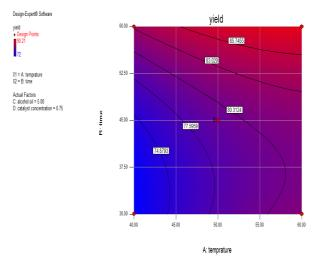


Figure 2: Contour plot of temperature and time effect on Delonix regia methyl ester yield.



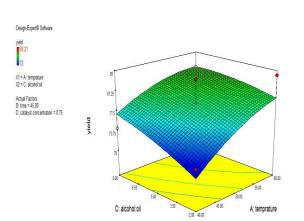


Figure 3: 3-D response surface plot of temperature and alcohol: oil (molar ratio) effect on Delonix regia methyl ester yield.

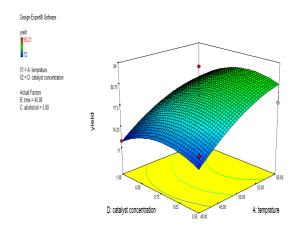


Figure 4: 3-D response surface plot of temperature and catalyst concentration effect on Delonix regia methyl ester yield.

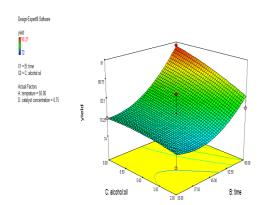


Figure 5: 3-D response surface plot of time and alcohol: oil (molar ratio) effect on Delonix regia methyl ester yield.

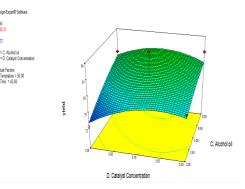


Figure 6: 3-D response surface plot of alcohol: oil (molar ratio) and catalyst concentration effect on Delonix regia methyl ester yield.

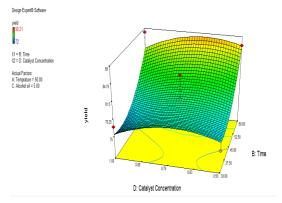


Figure 7: 3-D response surface plot of time and catalyst concentration alcohol: oil (molar ratio) effect on Delonix regia methyl ester yield.

Optimization process

Numerical Optimization analysis carried out on the produced Delonix regia biodiesel by setting goals on the investigated physic-thermal properties of the produced based on the experimental design matrix of the Delonix regia methyl ester. The desirable qualities of biodiesel include minimum value of moisture content, pour point, cloud point and viscosity (kinematic and dynamic) with maximum values of methyl ester yield, density, smoke and flash point; hence the best set objectives of each these parameters (maximum, minimum and within range) of Delonix regia methyl ester was investigated and the responses are as presented in the overlay plot in Figure 8. The optimization best four solution give the process conditions for each process factors at the desirability prediction values, the selected condition with reference to the highest desirability prediction of 0.642, (Table 3) revealed the best reaction temperature of 53.20°C and the reaction time of 60 minutes, alcohol: oil molar ratio of 2:1 and catalyst concentration of 0.69%.

Table 3: Numerical Optimization Desirability solution for
Delonix regia biodiesel

S/No	Α	В	С	D	Desirability
1.	53.20	60.00	2.00	0.69	0.642
2.	53.74	59.96	2.00	0.70	0.641
3.	52.17	60.00	2.00	0.68	0.641
4.	52.20	60.00	2.00	0.67	0.640

Where:

A= Factor 1: Temperature (oC)

B = Factor 2: Time (Minutes)

- C = Factor 3: Alcohol:oil (Molar ratio)
- F = Factor 4: catalyst concentraion (%)

The boundary for maximum yield of *Delonix regia* biodiesel when considering two interaction molar ratios 5:1 to 6:1 and set goal based on the physicochemical properties of produced methyl ester. This study gives more realistic conditions for the production of methyl ester from *Delonix regia* seed oil not only in terms of yield but also terms of desirable physic-thermal qualities.

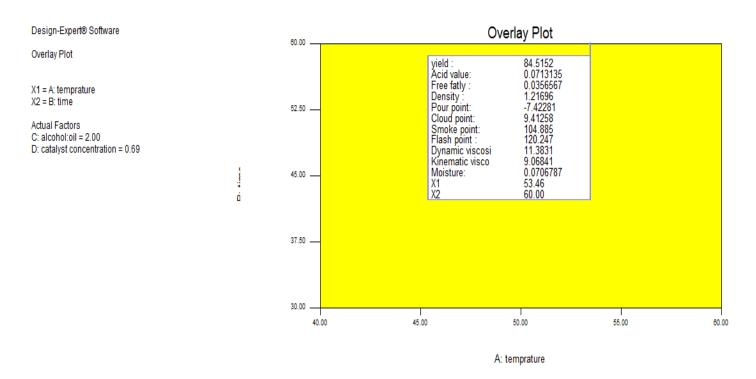


Figure 8: Graphical ovelay plot of set goal for optimization process.

Conclusion

It is concluded that *Delonix regia* methyl ester with the highest desirability prediction of 0.642 in terms of minimum moisture content, cloud point, pour point and viscosity with maximum yield of 84.50% can be produced at 53.20°C reaction temperature, 60 minutes 2:1 alcohol: oil molar ratio and 0.69% catalyst concentration.

Acknowledgements

This work was funded by the Directorate for Research, Innovation and Development (DRID), Federal University Technology, Minna, Niger State, Nigeria under the Award of Tetfund Institution-Based Research Intervention (IBRI) Fund for research, code number: TETFUND/FUTMINNA/2017/B/06.

References

- Kesse D G (2000) Global warming facts, assessment, countermeasures. J. Petrol Sci Eng 26: 141 – 149. Doi: 10, 1016/S0920 – 4105(00)00030 – 9
- [2] Cao X (2003) Climate change and energy development: implications for developing countries.
 Resource Policy 29:61 - 67,

2041

doi:10.1016/j.resourpol.2004.05.001

- [3] Johansson, Y. McCarthy S (1999) Global warming post Kyoto: continuing impasse or prospects for progress? *Energy Dev Rep Energy*, pp 69 – 71.
- [4] Demiras A, (2007) Gasoline and diesel fuel blends with alcohols, *Energy Edu Sci Technol* 19:87 – 92
- [5] Reijnders L, (2006) Conditions for the sustainability of biomass based fuel use. *Energy Policy* 34:863 – 876.
- [6] Murphy J D, McCarthy K (2005). The optimal production of biogas for use as a transport fuel in Ireland. Renew Energy 30:2111 2127, doi:10.1016/j.renene.2005.02.004
- [7] Mann, M. And P. Spath (1997) Life cycle assessment of a biomass Gasification Combined cycle Gasification System, Golden, CO, National Renewable Energy Laboratory
- [8] Demirbas A, (2006) Global biofuel strategies, *Energy Edu Sci Technol*, 17:27 63
- [9] Demiras, M F, Balat M, (2006) Recent advances on the production and utilization trends of biofuels: A global perspective, *Energy Convers Mgmt* 47:2371 – 2381.
- [10] Puppan, D., (2002). Environmental evaluation of biofuels, Periodica Polytechnica Ser Soc Man Sci, 2002; 10: 95 - 116.
- [11] Kojima, M and T Johson (2005) Potential for Biofuels for Transport in Developing countries, Washington. DC, World Bank.
- [12] Fulton, L., Howes, T. and Hardy, J. (2004) Biofuel for transport: An International Perspective, Paris, France, International Energy Agency
- [13] Cook J and J Beyea (2005). An analysis of environmental impacts of energy crops in the USA: methodologies, conclusions & recommendations, Washington DC, (2005)

www.panix.com/~jimcook/data/ec.workshop.html

[14] Earley J., T. Earley and M Straub (2005), Specific Environmental effects of trade liberalization: oil seeds, Washington, DC, International Policy council for food & Agriculture

- [15] Kim, S. and Dale, B. E. (2005). Life cycle assessment of various cropping systems utilized for producing biofuels: Bioethanol and biodiesel, *Biomass Bioenergy* 29:426 – 439.
- [16] Altin, R, Cetinkaya, S. and Yucesu, H.S. (2001). The potential of using vegetable oil fuels as fuel for diesel engines. Energy Conversation and Management 42, pp 529-38, 2001.
- [17] Oghenejoboh, K. M., Akhihiero, E.T. and Adiotomre, K.O. (2010). Viability of biofuel as alternative fuel in Nigeria's transport system. *International journal of engineering* 4(3), pp 445-453.
- [18] Becker, K. and G. Francis (2005). Biodiesel from Jatropha Plantations on Degraded Land, Stuttgart, University of Hohenheim cited in TERI (2005) Liquid Biofuels for Transportation: India Country Study on Potential and Implications for Sustainable Agriculture and Energy, Report prepared for the Deutsche Gesellschaft fur Technische Zusammenarbeit (GTZ) GmbH, New Delhi, October www.gtz.de/de/dokumente/en-biofuels-fortranspotation-in-india-2005.pdf
- [19] Aransiola, E. F., Betiku, E., Ikhuomoregbe D.I.O. and. Ojumu, T.V. (2012). Production of biodiesel from crude neem oil feedstock and its emissions from internal combustion engines. *African Journal of Biotechnology*, Vol. 11, No. 2, pp. 6178 – 6186, 2012.
- [20] Perdersen, J. R., A. Ingemarsson and J. O. Olsson (1999). Oxidation of rapeseed oil, rapeseed methyl ester (RME) and diesel fuel studied with GC/MS. *Chemosphere*, vol 38, no 11, pp 2467-2474
- [21] Reddy, P.N. and Raju, A.V. (2009). Experimental investigation on jatropha biodiesel and additive in diesel engine. *Indian Journal of Science and Technology*, 20, pp25-31, 2009.
- [22] Tariq, Z., Ullah, K., and Sharma, V. K. (2012). Bitter Almond oil as non-edible feedstock for biodiesel production. Abstract of the 3rd international workshop on renewable energy for sustainable

development in Africa, Enugu pp31.

- [23] He, H., Wang T., and Zhu, S. (2007). Continuous production of biodiesel fuel from vegetable oil using supercritical methanol process. The State Key Lab of Chemical Energy, Tsinghua University, Beinjing, China, pp 30.
- [24] Tiwari, A.K., Kumar, A. and Raheman, H. (2007).
 Biodiesel production from jatropha oil with high free fatty acid: An optimized process. *Biomass Bioenergy* 31(8), pp569-575.
- [25] Agarry, S.E., Ajani, A.O., Aworanti, A.O., and Solomon, B.O., (2010) Alkali- catalyzed production of biodiesel fuel from Nigerian citrus seed oil. Proceeding of the Nigerian society OF Chemical Engineers, 40, pp 145-154.
- [26] Dorado, M.P., Ballesteros, E., Lopez, F.J. and Mittelbach, M. (2004). Optimization of alkalicatalyzed trans-esterification of brassica oil for biodiesel production. *Energy Fuel*, 18 (1) pp77-83.
- [27] Oloefule, A.U., Ibeto, C.N. and Ugwuamake, I.E. (2012). Determination of Optimal catalyst concentration for biodiesel yield from coconut oil, Abstract of the 3rd international workshop on renewable energy for sustainable development In Africa, Enugu, pp20.
- [28] Okey, E. N and Okey, P. A. (2013). Optimization of biodiesel production from non edible seeds of *Delonix regia* (Gul Mohr) *International Journal of Bioresource Technology* Vol. 1, No. 1, February 2013, PP: 01 – 08, ISSN: 2327-7734 (online)Available online www.acascipub.com
- [29] Abdullah, B. M. and Salimon, J. (2011).Optimization of Process Parameters for Diesters Biolubricant using D-optimal Design. World Academy of Science, Engineering and Technology International Journal of Chemical, Molecular, Nuclear, Materials and Metallurgical Engineering Volume 5, Issue 8.
- [30] Ahmad, M., Rashid, S., Khan, M.A., Zafar, M., Sultan,

S., and Gulzar, S. (2009). Optimization of base catalysed transesterification of peanut oil biodiesel, *African Journal of Biotechnology*, 8 (3), pp 441-443, 2009.