: SET IC2022 International Conference Sustainable Development and Resilience of the Built Environment in the Era of Pandemic" 6th – 8th February, 2023

Effect of Partial Replacement of Cement with Cow Dung Ash Using Bida Natural Coarse Aggregate

Abbas, B. A.¹, Yusuf, A.¹, ¹Kolo, D. N., Aboje, A. A.², Mahmud, M.B.³ & Ndaiji, A. U.³ ¹Department of Civil Engineering, Federal University of Technology, Minna ²Department of Chemical Engineering, Federal University of Technology, Minna ³Department of Civil Engineering, The Federal Polytechnic Bida

e-mail: <u>bala.alhaji@futminna.edu.ng;</u> (08065260435, 08058890435)

Abstract

The research investigates the effect of partial replacement of cement with cow dung ash (CDA) in concrete production using Bida natural coarse aggregate. Water to cement ratio and mix ratio of 0.6 and 1:2:4 was adopted respectively. The aggregates used were characterized and the cow dung was calcined at a temperature between 400-500oC. Concrete was produced using CDA as cement replacement at 0%, 5%, 10%, 15%, 20%, 25%, 30%, 35% and 40%. Slump of the freshly produced concrete was determined and the compressive strength of the hardened concrete was determined at 7. 21 and 28 days of curing. The sum of SiO2, Al2O3 and Fe2O3 in CDA exceeds the 70% minimum specified by ASTMC 618-12. The slump of the fresh concrete ranges from 0 - 40 mm while the compressive strength at 28 days curing duration ranges from 12.59N/mm2 19.29N/mm2 and density was 2323.95kg/m³ – 2554.59kg/m³ respectively. The test results revealed that the compressive strength decrease with increase in CDA content and increase with curing age. The strength results indicate that there was no much significant difference between the control specimen with 0% CDA and that containing 5% CDA. This implies that concrete made using CDA as partial replacement for cement can be used for structural applications such as in the construction of reinforced concrete slabs, beams, columns and foundations. The study concluded that CDA has pozzolanic properties and can be used to replace up to 10% cement in concrete produced using Bida natural coarse aggregate.

Keywords: Concrete, Cement, Cow dung Ash, Compressive Strength, Workability.

Introduction

Concrete is one of the most widely used construction material worldwide and there is an increase in the production of concrete to meet the ever-increasing demand for housing and other infrastructure. Concrete is a composite material consisting of aggregate (gravel and sand), cement, and water. Concrete is one of the construction materials which determine the strength, durability and structural performance of most construction work. Concrete is a man-made composite, a major constituent of which is natural aggregate such as gravel and sand or crushed rock (Alhaji, 2020. Alternatively, artificial aggregate such blast furnace slag, expanded clay, broken bricks and steel shots may be used where appropriate. The hardened concrete may be considered as an artificial stone in which the void of larger particles (coarse aggregate) is filled by the smaller particle (fine aggregate) and void of fine aggregate are filled with cement. The cementitious material and water form a cement paste which in addition to the filling of the void of fine aggregate coats the surface of fine and coarse aggregate together to form a compact mass. Concrete occurs in both fresh and hardened state. It fresh state must undergo proper workability, consistence, setting, handling, placing, transportation and compaction for it to be satisfactory. This fresh concrete solidified and hardened after placement and develops strength over time (Olaniyan, 2001). As a construction material, concrete can be cast in almost any shape desired, and once hardened, can become a structural (load bearing) element.

Cement, which is the main binder in the production of concrete, mortar, sandcrete blocks and other cement-based products, is very expensive particularly in developing countries (Awoyinfa, 2013). The activities of cement producing companies have depleted the natural environment and huge amount of poisonous gases such as Carbon dioxide CO_2 , NO2, are released into the atmosphere causing environmental pollution. These gases are also responsible for depletion of the ozone layer which is responsible for global warming (Shalini, *et al.*, 2006).

SETIC 2022 International Conference: "Sustainable Development and Resilience of the Built Environment in the Era of Pandemic" School of Environmental Technology, Federal University of Technology, Minna

 $6^{\text{th}} - 8^{\text{th}}$ February, 2023.



:SETIC2022 International Conference "Sustainable Development and Resilience of the Built Environment in the Era of Pandemic" 6th – 8th February, 2023

Portland cement is the most common type of cement in general use around the world, used as a basic ingredient of concrete and mortar. It was developed from other types of hydraulic-lime in England in the mid-19th century and usually originates from limestone. It is a fine powder produced by heating materials in a kiln to form what is called clinker, grinding the clinker, and adding small amounts of other materials. Several types of Portland cement are available with the most common being called ordinary Portland cement (OPC) which is grey in color, but a white Portland cement is also available, Portland cement is caustic so it can cause chemical burns, the powder can cause irritation or with severe exposure lung cancer and can contain some hazardous components such as crystalline silica and hexavalent chromium. Environmental concerns are the high energy consumption required to mine, manufacture, and transport the cement and the related air pollution including the release of greenhouse gases, dioxin, NO2, SO2, and particulates (Yong & Ouhadi, 2007).

The low cost and widespread availability of the limestone, shales, and other naturally occurring materials used in Portland cement make it one of the lowest-cost materials widely used over the last century throughout the world. Concrete produced from Portland cement is one of the most versatile construction materials available in the world.

Cow dung is basically the rejects of herbivorous matter which is acted upon by symbiotic bacteria residing within the animal's rumen. Cow/Cattle are mostly found in every part of Nigeria while they are mostly breed in the northern states of the nation such as Niger State, Plateau state, Nassarawa state, Kaduna state and Jigawa state. (Olawale and Suley, 2012).

Cow dung comprises of organic matter including fibrous material that passed through the cow's digestive system, among other liquid digester that has been left after the fermentation, absorption and filtration, then acidified, then absorbed again. Exact chemical composition is of mostly carbon, nitrogen, hydrogen, oxygen, phosphorus, etc. with salts, cells sloughed off as the digester went through the digestive tract, some urea, mucus, as well as cellulose, lignin and hemicelluloses (Pavan *et al.*, 2012).

A full-grown well-fed cow produces between 10-15kg of cow dung per day which contains about 28% water in its fresh state and 34% ash when calcined (Olusegun and Sam, 2012). The world cattle population is estimated at 1.4 billion (Food and Agricultural Organization, 2010). Nigeria has an estimated cow population of 16 million and is expected to produce an estimated 264,000tons of cow dung per day (Salisu, 2007). In many parts of the world, cow dung is predominantly used as green manure for farming. It is also used with adobe in brick production, insect repellant and more recently used to produce biogas (Marek, 2012) for electricity and heat generation. It can be noted that despite its application in the aforementioned areas, its production outweighs the usage (Olusegun and Sam, 2012)

Cow dung was habitually used in concrete and recent publications suggest that dung may improve workability and durability or may act as an additional binder. Knowledge has also been lost as to whether fresh, old, or weathered dung was used. Since there is no historic reference to the dung being old or weathered, it is conceivable that this is a recent invention resulting from modern attitudes toward odour and hygiene. In any case, dried and fresh dung differ mainly in the water content and so are likely to affect only the amount of water, if any, added during mixing of the concrete. This illustrates the literature of the active cow dung component in concrete.

Materials nd Methods

Materials

The material used includes Ordinary Portland Cement (OPC), Cow Dung Ash (CDA), clean river Sand, Bida Natural Coarse Aggregate and water. (The material preparation took place at the Civil Engineering Department Laboratory of the Federal University of Technology, Minna.

River sand: The natural sharp sand used were extracted from Gidan Mangoro, Minna, Niger state. The sample collected were air-dried inside the civil engineering laboratory to enhance better concrete production. the sharp sand was clean, well graded in accordance with the set requirements of ASTMC 114, standard specification of aggregate for conventional concrete.

SETIC 2022 International Conference:



Cement: The Cement used for this research work is Ordinary Portland Cement obtained from an open market in Gidan Kwano Minna.

Cow dung: was obtained from the University farm in the Campus. The cow dung was exposed to sunlight to dry in order to have dung cakes which was subjected to burning within the university premises in Gidan Kwano campus after it was dried to have the cow dung ash. The resultant ash was grinded into finer particle using mortar and pestle and was sieved using sieve 75mm size.

Coarse aggregate: Bida Natural Coarse aggregate (Plate I) were used and obtained from Bida town Niger State in Nigeria. The aggregate was passed through a set of sieves to know their actual sizes. The aggregates that pass-through BS sieve 20mm and retained on BS sieve 14mm to 5mm were used for the research work.



Plate I: Bida natural stone

Methods

The Methodology include Laboratory experiment and this consist of preparing and testing of fresh and hardened concrete specimen of normal concrete and CDA concrete, All the samples were tested based on laboratory preliminary test with Sieve Analysis of fine aggregate and coarse aggregate, Specific gravity of fine aggregate and coarse aggregate, Slump test and Compressive strength test carried out according to standard specification.

A total of 81 concrete cubes of 150mm x 150mm x 150mm dimension were cast. The percentages of substituting the cement with CDA varied at 0%, 5%, 10%, 15%, 20%, 25%, 30%, 35% and 40% of Cement and values of their respective compressive strength were taken at 7days, 21days and 28days of hydration periods.

The compressive strength of the Sample was determined after the specific curing periods and demoulding according to Standard Specification.

Production of Concrete specimen: Moulds of $(150 \times 150 \times 150)$ mm³ were used. They were lubricated with engine oil in order to reduce friction and to enhance removal of cubes from the moulds. They were then filled with concrete in three layers and each layer was tamped 25 times. The moulds containing the cubes were left for 24 hours under a room temperature for the cubes to set before removing the mould. The cubes were removed after 24 hours and were taken to curing tank (BS EN 12390, 2002).

Curing of Concrete Cubes: The method use for curing in this work is the total immersion of the cubes in water for specific age of 7, 21 and 28 days from the day of casting (BS EN 12390-2:2000)



SETIC2022 International Conference: "Sustainable Development and Resilience of the Built Environment in the Era of Pandemic" 6th – 8th February, 2023

Compressive Strength Test: The concrete cubes were crushed at 7, 21, and 28 days in order to determine the compressive strength of the cubes. The compressive strength in N/mm^2 is determined by dividing the maximum of failure load of the specimen during the test by the cross-sectional area of the specimen, BS EN 12390 (2002). Compressive strength is evaluated using Equation 3.1

 $Copressive Strength = \frac{Crushing Load}{Cross sectional Area}$

(1

Results And Discussion

Results of physical properties

Table 1: Physical Properties of the Aggregates						
Parameter	Sand	Bida Gravel	Cow dung	Cement		
Specific gravity	2.56	2.61	2.53	3.15		
Natural moisture content	4.94	2.02	-	-		
Compacted Bulk density (kg/m ³)	1615.10	1786.46	-	-		
Uncompacted bulk density	1460.30	1640.16	-	-		
(kg/m^3)						
Void ratio	0.90	0.92	-	-		

Results of sieve analysis

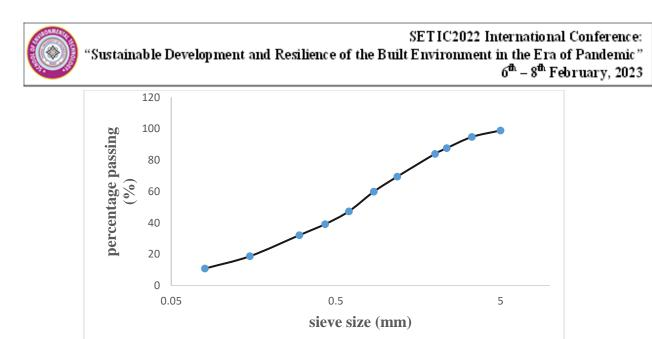
Table 2: Sieve analysis of Fine aggregate (Sand).

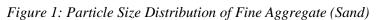
Sieve	Weight of	Weight of sieve	Weight of	Percentage	Cumulative	Percentage of
size	sieve (g)	+ sample	sample	of sample	percentage	sample passing (%)
(mm)		retained (g)	retained (g)	retained (%)	retained (%)	
5.000	476.65	480.2	3.55	1.11	1.11	98.89
3.350	468.63	481.9	13.27	4.14	5.25	94.75
2.360	427.72	450.5	22.78	7.10	12.35	87.65
2.000	418.46	430.3	11.84	3.69	16.04	83.96
1.180	386.46	433.0	46.54	14.51	30.55	69.45
0.850	354.45	385.2	30.75	9.58	40.13	59.87
0.600	468.38	508.6	40.22	12.54	52.67	47.33
0.425	435.51	461.7	26.19	8.16	60.83	39.17
0.300	312.55	335.1	22.25	7.03	67.86	32.14
0.150	421.11	464.2	43.09	13.43	81.29	18.71
0.075	372.75	397.9	25.15	7.84	89.13	10.87
Pan	270.89	305.8	34.91	10.88	100	0

Table 3: Sieve analysis of Coarse Aggregate (Bida Gravel)

Sieve (mm)	size	Weight sieve (g)	of	Weight sieve sample retained	of + (g)	Weight of sample retained (g)	Percentage of sample retained (%)	Cumulative percentage retained (%)	Percentage of sample retained (%)
28		1.61		1.61		0.00	0.00	0.00	100.00
20		1.48		1.51		0.03	2.97	2.97	97.03
14		1.42		2.07		0.68	64.36	67.33	32.67
10		1.37		1.61		0.24	23.76	91.09	8.91
5		1.50		1.59		0.09	8.91	100	0
Pan		0.83		0.83		0.00	0	100	0

SETIC 2022 International Conference:





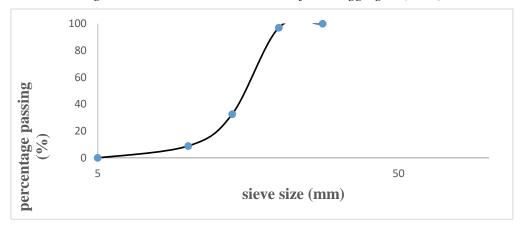


Figure 2: Particle Size Distribution of Coarse Aggregate (Bida Gravel)

Chemical	Composition	of CDA
----------	-------------	--------

	Table 4: Chemical Composition of CDA						
Element	Composition (%)	ASTM C618-12 Requirement					
Na ₂ O	0.926						
MgO	3.659						
Al ₂ O ₃	9.785						
SiO ₂	64.65	$SiO_2+Al_2O_3+Fe_2O_3\geq70\%$					
P2O5	3.449						
SO ₃	1.990						
Cl	0.791						
K ₂ O	2.626						
CaO	7.416						
TiO ₂	1.068						
Cr ₂ O ₃	0.002						
Mn ₂ O ₃	0.183						
Fe ₂ O ₃	3.365						
ZnO	0.021						
SrO	0.060						

Discussion of result of physical properties of aggregate

The result of specific gravity, bulk density (compacted and uncompact) and moisture content are presented in Table 1. The specific gravity of Bida natural stone, Cow dung ash, fine aggregate are 2.61,

SETIC 2022 International Conference:



2.53 and 2.56 respectively. This value obtained fall within the limit for natural aggregate 1.3-3.0 and 2.6-2.7 respectively. It implies that aggregate can be conveniently use for construction work (concrete) without much need for mix proportioning adjustment (Naville, 1995). The specific gravity of CDA is 2.53, which is also close that of Ordinary Portland cement. This in an indication that CDA can therefore be suitable for substitution of cement for concrete production.

The bulk density: result is 1640.16kg/m³ (uncompacted) and 1786.46kg/m³ (compacted) for Bida natural stones, which classified Bida natural stones as normal weight aggregate, Table 1. Also the compacted and uncompacted bulk density of sand are 1615.10kg/m³ and 1460.30kg/m³ which agree with the value of 1625kg/m³ and 1542.00kg/m³ report by Alhaji (2020)

Sieve analysis: The result obtained for sieve analysis of both sharp sand and gravel was recorded as shown in Tables 2.0 and 3.0. However, from Figure 1.0 the curve shows as S-curve showing that the sharp sand is well graded and therefore, adequate for producing a workable concrete. Also, Figure 2.0 shows a smooth grading curve which is an indication that the Bida aggregate is adequate for production of workable concrete.

Chemical analysis of CCA: Table 4.0 shows the chemical composition of cow dung ash. The total percentage composition of iron oxide ($Fe_2O_3=3.365$), Silicon dioxide ($SiO_2=64.65$) and Aluminum oxide ($Al_2O_3=9.785$) was found to be 77.8%. The value is within the required value of 70% minimum for Pozzolanas as specified by ASTM C618 (2005). This value is little more than the value obtained by Alhaji (2006) for Corn cob ash (CCA) (72.4%) which implies that Cow dung ash (CDA) is more pozzolanic.

Results of Concrete properties

Slump test

% Replacement	of	Concrete Mix	Water/Cement Ratio	Slump (mm)	Slump type
Cement with CDA				_	
0		1:2:4	0.60	40	True
5		1:2:4	0.60	35	True
10		1:2:4	0.60	30	True
15		1:2:4	0.60	25	True
20		1:2:4	0.60	15	True
25		1:2:4	0.60	10	True
30		1:2:4	0.60	5	True
35		1:2:4	0.60	0	Zero
40		1:2:4	0.60	0	Zero

Compressive strength of concrete

Table 6: Summary of Average 7-, 21- and 28-Days Compressive strength of Concrete with varied percentage Replacement of Cement with Cow dung ash

S/No	% Replacement	AverageCompressivestrength(N/mm²)7days	Average Compressive strength (N/mm ²) 21days	Average Compressive strength (N/mm ²) 28days
1	0	12.81	18.92	19.29
2	5	12.42	18.18	18.43
3	10	12.01	17.18	17.94
4	15	9.81	15.79	16.72
5	20	8.59	15.42	15.80
6	25	6.63	14.86	15.32
7	30	6.59	14.15	14.93
8	35	6.52	13.13	14.83
9	40	6.31	12.49	12.59

SETIC 2022 International Conference:

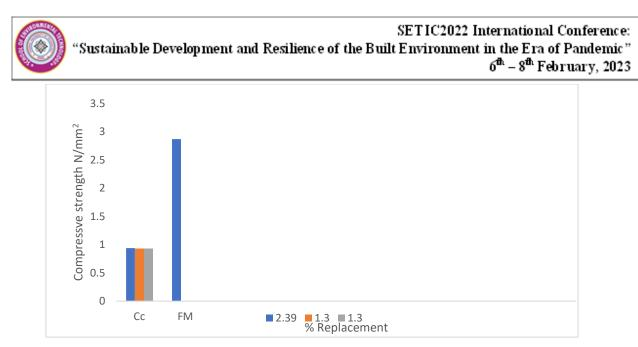


Figure 3: Compressive strength against % Replacement

Dry density

Table 7: Summary of Average 7-, 21- and 28-days Dry Density of Concrete with varied percentage Replacement of Cement with Cow dung ash

S/No	% Replacement	Average Dry Density (kg/m ³) 7days	Average Density (kg/m ³)21days	Dry	Average Dry Density (kg/m ³)28days
1	0	2450.37	2579.03		2596.54
2	5	2423.70	25700.24		2590.62
3	10	2413.95	2529.38		2488.89
4	15	2381.60	2510.75		2439.51
5	20	2360.12	2403.95		2379.13
6	25	2345.43	2396.05		2367.04
7	30	2327.72	2359.63		2327.35
8	35	2300.12	2341.07		2267.04
9	40	2283.95	2303.46		2127.35

Discussion of result of slump test, Compressive strength and Dry density of a concrete

Slump test: The result of slump is presented in Tables 5. The result shows that workability of concrete reduced with increasing CDA content. Hence reduction in workability observed in this research work is a true reflection of the physical properties of material constituent explained above. Thus, mix with 0% and 30% replacement gave a true slump and these mix with 35% and 40% provided a zero slump, meaning that the effect of admixtures toward workability was inversely proportional to the CDA content.

Compressive strength: The result of compressive strength and dry density are as shown in Table 6, the strength increases as the curing age increases. This is primarily due to the fact that concrete hardening is caused by chemical reaction between cement and water which continues for a long period of time and consequently, concrete get stronger with age (Gambir, 2004). The range of value of compressive strength for normal strength concrete is 20N/mm²-40N/mm². It was also observed that the strength decreases along with the increment of the Cow dung ash, this behaviour is also a true reflection of lower binding ability of Cow dung as compare with Ordinary Portland cement, thus the substitution of which leads to a reduction in the strength of 18.43N/mm² is very closer to the lower limit of normal strength concrete which is the optimum replacement and can be used for structural purpose such as reinforced concrete slab, beam, column and foundation with minimum adjustment in the factor of safety.

SETIC 2022 International Conference:

[&]quot;Sustainable Development and Resilience of the Built Environment in the Era of Pandemic" School of Environmental Technology, Federal University of Technology, Minna $6^{th} - 8^{th}$ February, 2023.



Dry density: The result of dry density is as shown in Table 7. Dry density of the concrete is within the range of 2596.54- 2127.35kg/m³ for mix 0%-40% and respectively. However, based on the research reported by Agede and Manasseh (2009) who stated that those concrete with dry density between 300 – 800kg/m³ can be classified as low-density concrete, those between 960-1300kg/m³ are moderate strength concrete and the once having density in the range of 1350-1900kg/m³ are structural light weight concrete. while Normal weight concrete are these with density of 2200-2600kg/m³ (Agede and Manasseh, 2009). Hence the concrete with mixes 0% to 40% with dry density as stated above can be classified as Normal weight concrete

Conclusion

Based on the results of the research, the following conclusion are made;

1) The chemical composition of cow dung ash as shown that it can can be classified as a class N pozzolana according to ASTM C618-2012 specification.

2) The Strength Activity Index of CDA is 77.8% which exceeds the 70% minimum set by ASTM C618-2012 and thus CDA can be used as a Supplementary Cementitious Material for mortar and Concrete Production

3) The use of CDA as cement replacement in concrete has the potential to reduce the risk of late expansion

4) Compressive strength decreases as the CDA content increases and increases as the curing period is prolonged.

5) With strength as a criterion, CDA of no more than 5% can be used to produce good and quality mortar and concrete.

6) Cow dung ash addition of no more than 5% resulted in significant long-term increase in compressive Strength.

Recommendations

From conclusion drawn in this research work, it is therefore recommended that;

1. Cow dung ash can be used as a partial replacement of cement (5%) especially in places where is in abundance.

2. Concrete should be properly cured to the achieve properties of design strength, durability and long-lasting serviceability.

References

- Awoyinfa, S. (2013). Cement prices still defies law of supply and demand. *Punch* Newspaper'. Retrieved_fromhttp://www.punhing.com>home>feature.
- Alhaji, B. (2020) Suitability of periwinkle shell as partial replacement of Bida natural stone in concrete production. 2nd International Civil Engineering Conference (ICEC 2020). Federal University of Technology, Minna, Nigeria. Pp 463-470

Bunici, H. & Aksogan, O. (2006). Sulfate

resistance of plain and blended cement. Cement and concrete composite, vol 28.

- Degirmenci, N., Okucu, A. & Turabi, A. (2007). Application of phosphogypsum in soil stabilization, Building and Environment, Volume 42, Issue 9, Pages 3393-3398.
- Dermatas, D. & Meng, X. (2003). Utilization of fly ash for stabilization/solidification of heavy metal contaminated soils, Engineering Geology, Volume 70, Issues 3-4, 377-394.
- Garg Anil Kumar & Mudgal, V. (2007). Organic and mineral composition of Gomeya (cow dung) from desi and crossbred cow" . International Journal of Cow Science, 2007. Volume:3, Issue: 1 & 2,
- Ghassan, K. L., Meun, A. & Panagustos, G.A. (2013). Natural pozzolana as a partial substitue for cement in concrete.
- Goktepe, A. B., Sezer, A., Sezer, G. I. & Raymar, K. (2008). Classification of time-dependent unconfined strength of fly ash treated clay. Construction and Building Materials, Volume 22, Issue 4, 675-683.

SETIC 2022 International Conference:

[&]quot;Sustainable Development and Resilience of the Built Environment in the Era of Pandemic" School of Environmental Technology, Federal University of Technology, Minna $6^{th} - 8^{th}$ February, 2023.



- Guney, Y., Sari, D., Cetin, M. & Tuncan, M. (2007). Impact of cyclic wetting drying on swelling Behaviour of lime stabilized soil. Building and Environment, Volume 42, Issue 2, 681-688.
- Harsdorff, M. (2012). The Economics of cowdung; Creating green jobs in the dairy industry in India. India: (Tech. Report). International labour Organization.
- K. O. Olusola, E. A. Olanipekun, O. Ata, O. T. Olateju (2006). Department of Building, Obaafemi Awolowo University, Ile-Ife, Osun State, Nigeria. Studeis On termite hill and lime as partial replacement for cement in plastering Building and Environment 41, 302-306.
- Ketkukah, T. S. & Ndububa, E. E. (2006). GorundNut Husk Ash (Gha) As a Partial Repalcement of Cement in Mortal Department of Civil Enginnerung Technology. Nigerian Journal of Technology Vol 25, No. 2.
- Misra, A., Biswas, D. & Upadhyaya, S. (2005). Physico-mechanical behaviour of self-cementing class C fly ash clay mixtures, Fuel, Volume 4, Issue 11, 2003 Internation Ash utilization Symposium, 1410-1442.
- Olawale Ajibola, O. & Eniola, O. S. (2012). Cow Dung Water Hyacinth sludge: A Veritable Source of Renewable Enegy. Journal on Sustainable Development and Environment Protection, 2(1).
- Olusegun, A. A. (2012). Methanol from Cowdung. Journal of Environment and Earth Science Vol 2, No. 7, 9-16.
- Ouahadi, V. R. & Yong, R. N. (2008). Ettringite formation and behaviour in clay soils. Applied clay science. Volume 42, 258-259.
- Papadakis, V. G. & Tsimas, S. ((2002)). Supplementary Material in Concrete. Part 1. Efficiency and design. Cement and concrete research, vol 32.
- Pavan VSR, Kumar, R. & PoluRaju, P. (2012). Incorporation of Cow ung Ash to Mortar and Concrete. International Journal of Engineering Research and Applications (IJERA), 2(3):580-585.
- Pavan, V., Kumar, R. & PoluRaju, P. (2012). Incorporation of Cow dung Ash to Mortal and Concrete. International Journal of Engineering Research and Application (IJERA).
- Rajasekaran, G. (2005). Sulfate attack and ettringite formation in the lime and cement stabilized marine clays. Ocean Engineering Volume 32, 1133-1159.
- Salisu, N. (2007). Cattle in the News. http://www.gamji.com/article4000/NEWS.
- Shalini, A., Prem, V. A. & Dahiya, R. P. (2006). Application of a system dynamics approach for assessment and mitigation of CO2 emissions from cement industry. Journal of Environmental Management, 79, 383-398.
- Wild, S., kinuthia, J. M., Jones, G. I. & Higgins, D. D. (1998). Effect of partial substitution of lime with ground granulated blast furnace slag (GGBS) on the strength properties of lime-stabilised sulphate-bearing clay soils. Engineering Geology, Volume 51, Issue1, 37-53.
- 24. Yong, R. N. & Ouhadi, V. R. (2007). Experiment study on instability of bases on natural and Lime/cementstabilized clayed soils. Applied Clay Science, Volume 26, Issues 3-4, 238-249.

[&]quot;Sustainable Development and Resilience of the Built Environment in the Era of Pandemic" School of Environmental Technology, Federal University of Technology, Minna $6^{th} - 8^{th}$ February, 2023.