# COMPUTERISATION OF CAR SALE OUTLET [CASE STUDY OF MUSTAPHA MOTORS MINNA]

BY

ABDU AHMADU PGD/MCS/2000/1030

**NOVEMBER, 2003** 

# COMPUTERISATION OF CAR SALE OUTLET [CASE STUDY OF MUSTAPHA MOTORS MINNA]

BY

# ABDU AHMADU PGD/MCS/2000/1030

A PROJECT SUBMITTED IN PARTIAL FULFILMENT OF THE
DEPARTMENT OF MATHEMATICS/COMPUTER SCIENCE
REQUIREMENTS FOR THE AWARD OF A POSTGRADUATE
DIPLOMA IN COMPUTER SCIENCE OF FEDERAL
UNIVERSITY OF TECHNOLOGY,
MINNA.

**NOVEMBER, 2003** 

### **CERTIFICATION**

This is to certify that this research carried out by Abdul Ahmadu (PGD/MCS/2000/2001/1030) of the Department of Mathematics/Computer Science is fully adequate in scope and quality for the award of the Post Graduate Diploma in Computer Science of Federal University of Technology, Minna.

MR. L. N. EZEAKO PROJECT SUPERVISOR	DATE
MR. L. N. EZEAKO HEAD OF DEPARTMENT	DATE
EXTERNAL EXAMINER	DATE

# **DEDICATION**

This project is dedicated to my surviving mother,

Malama Rakiya.

#### **ACKNOWLEDGEMENT**

It is necessary to express my gratitude and thanks to the Almighty Allah for giving me the ability and strength to see the end of this programe.

I must also acknowledge the contribution and criticism of my project supervisor Mr. L. N. Ezeako, infact only God Almighty would reward him for his guidance throughout the programe.

I also wish to thank and express my appreciation to Mallam Hakimi, Mallam Abdullahi Isah, Mallam Ndanusa and all other lecturers in the department of Mathematics and computer science for their understanding and contributions towards this programe.

I must not forget to thank the Director of Mustapha Motors, Alhaji Ali Mustapha for making data available for this research work. My thanks also goes to all staff and partners in Mustapha Motors.

May Almighty Allah reward you all.

#### **ABSTRACT**

Improving the techniques of record keeping and computation in a car sell outlet, and the overall performance of the outlet is what this project tends to achieve.

Getting vital information at the right time will solve the problems associated with the manual way of storing large volume of record, and the application of scientific methods to complex problems arising in the day to day buying and selling of cars.

# TABLE OF CONTENTS

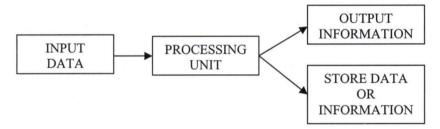
Cover	r Page			i
Title	Page			ii
Certif	fication			iii
Dedic	ation			iv
Ackno	owledgment			$\mathbf{v}$
Abstr	act			vi
Table	of Contents			vii
CHAI	PTER ONE			
INTR	ODUCTION			
1.1	What is a computer			1
1.1.1	Types of computers			2
1.1.2	Application of computer			7
1.2	Aims and Objectives of the study			11
1.3	Scope and limitation of the study			12
1.4	Programming language used			12
CITA	OTTED TWO			
CHAI	PTER TWO			
2.1	Brief history of Mustapha Motors			14
2.2	Organisational Structure			14
2.3	Highlight of car sell outlet			17
2.4	Reasons for System Development			17
CHAI	PTER THREE			
3.1	Analysis of the current manual system			19
3.2	<b>Problem identification</b>			21
3.3	Benefits of the automated system			22

3.4	System Design		24
3.4.1	Input Design		24
3.4.2	Output Design		26
3.4.3	Miscellaneous Design		28
3.5	File Organisation		29
CHA	PTER FOUR		
4.1	System Requirements		31
4.2	Implementation of the system		32
4.3	Software Result/Output		33
СНА	PTER FIVE		
5.1	<b>General Observation</b>		37
5.2	Recommendation		38
	Reference		39
	Appendix		40

## **CHAPTER ONE**

#### 1.1 WHAT IS A COMPUTER

A computer is any electronic device (machine), which accepts and processes data by following a set of instructions (called program) to produce an accurate and efficient result. The computer system accepts data as input, processes it and subsequently stores it in a storage device as information. This stored information can also be retrieved as result or output. The entire process of computation is carried out at a very high speed, which cannot be equaled to that of humans. A pictorial representation of a computer system is given below:



The above diagram illustrates the activities of a computer.

A computer is characterized by the following:

- i. Ability to accept data from the input device
- ii. Ability to store data and information (i.e. there is existence of memory)
- iii. Ability to process data to give information
- iv. Ability to output information.

From the above definition of a computer, data and information can be defined as follows:

DATA is a term given to basic concrete (raw) facts or symbols such as numbers, names or values etc, while INFORMATION refers to the processed data, which is more useful as output.

The physical component of a computer machine (that is the mechanical and electronic parts) makes up what is known as the computer hardware. The hardware also includes peripherals such as input and output devices and other accessories.

The computer software consists of the programs that may be used in a computer system together with their associated documentation. There are basically two types of software namely system software and application software.

## 1.1.1 Types of Computers

Computer types can be classified using different standards of classification. Basically, here, we are going to consider three standards for the classification of computers. They are classification by size, classification by generation and classification my mode of operation.

When classifying computers by size, we have basically four classes, they are briefly outlined below:

- Mini Computers: These are computers in the form of microchips in domestic and industrial appliances. They are usually designed to perform specific jobs and serve limited purposes.
- ii. Micro Computers: This class comprises of personal computers that are being used in day to day activities in domestic and industrial settings.

- iii. Mainframe Computers: These are large and very fast computers that are mainly used for specific industrial purposes. They can handle a very large amount of data, compute at a very high speed as well as handle very complex tasks with much ease. Examples of computers under this class are the switchboards that can be found in large organisations such as telecommunication firms.
- iv. Super Computers: These classes of computers are perhaps the largest and fastest and are usually developed for very specific industrial use, mostly in areas where expertise is needed. Examples of computers developed under this class are computers used for space research.

Classifying computers by generation, we have the following classes of computers:

- i. First generation computers (1951 1958): These are the first set of computers produced and were built with vacuum tubes as their main components. The basic characteristics of computers of this generation are as follows:
  - Use of vacuum tubes in electronic circuits
  - Limited main memory capacity
  - Slow input and output i.e. card oriented
  - Use of low level symbols language programming
  - Heat and maintenance problems.

An example of a computer in this generation is the Universal Automatic Computer (UNIAC), which was built in 1951.

- ii. Second generation computers (1959 1964): These sets of computers are an improvement over the first generation computers and so they are much faster than the first generation computers. They are built with transistors. Characteristics of computers in this generation are as follows:
  - Use of magnetic core as primary internal storage medium
  - Use of transistors for internal operations
  - More flexibility of input and output
  - Faster input and output tape oriented
  - Use of high level programming languages i.e. FORTRAN and COBOL.
  - Reduced heat generation

Computers in this generation were used for batch oriental application e.g. in billing, payroll, updating, inventory etc.

- iii. Third generation computers (1965 1970): Computers under this class were built with integrated circuits and are far more effective compared to the second generation computers as a single integrated circuit could effectively carry out the job of over ten transistors. Characteristics of computers in this generation are as follows:
  - Use of integrated circuits (IC) for internal operations. This IC is made with silicon.
  - Use of magnetic core and solid state as main storage

- More flexibility with input and output disc orientation instead of tapes in the second generation
- Smaller size and better performance with reliability
- Extensive use of high level language (HLL)
- Emergence of the mini computers
- Remote processing and timely communication
- Availability of operating system programs to control input and output and perform many tasks previously handled by human operations.

# Applications in this generation include

- Airline Reservations
- Marketing forecasting
- Credit billing
- iv. Fourth generation Computers (1971 to date): These sets of computers evolve as an improvement over the third generation computers. They use microprocessors as their building blocks of processing and are very efficient and fast compared to all other classes of computers mentioned above. Characteristics of computers in this generation are as follows:
  - Use of microprocessors
  - Use of Large Scale Integration (LSI) and Very Large Scale
     Integration (VLSI)
  - Increase in storage capability and speed

- Modular design of programs and compatibility with different computers
- Availability of sophisticated programs for special applications
- Versatility of input and output.

Some applications that characterises this generation are:

- Mathematical modeling and simulation
- Electronic fund transfer (EFT)
- Computer aided instruction (CAI)
- Computer aided manufacturing (CAM)
- Computer aided learning (CAL)

٧.

Fifth Generation Computers (yet ahead): These classes of computers are also built on the silicon microprocessor technology and at a much more sophisticated and complex level. These computers are intended to imitate the intelligent behaviour of human beings and should be capable of generating new knowledge from existing knowledge. The field of study towards this realization is called ARTIFICIAL INTELLIGENCE. Today, we have EXPERT SYSTEMS, which are software that allows the computer to act as an expert on some particular discipline and are available for consulting. Such software exists in medicine, geology and several other fields.

Computers in this generation are to be employed in the execution of very complex assignments.

Classifying computers by their mode of operation, we have the following classes of computers:

- Digital Computers: This class of computers take their input values in the form of discrete values
- ii. Analogue Computers: These are computers whose input values are in the form of continuous varying quantities.
- iii. Hybrid Computers: A hybrid computer is one that has the capability of the digital computers combined with the ability of the analogue computers.

## 1.1.2 Application of Computers:

At the moment, there is virtually no field of human endeavour in which the use of computers is not of a great importance. To highlight a few, we'll list some of the areas of application of computers:

**Education** – Computers are being used in the educational sector for several purposes. Computer aided learning (CAL), Computer aided instruction (CAI), intelligent and analytical tutoring systems for various subjects and courses e.t.c are some uses of computers in this field.

Research – The use of computers in collection, storage and analysis of research data and information has made research much easier and faster. Also the part that computers play in the technology of the Internet can never be

overemphasized, and it is clear that the Internet is a big warehouse for research resources.

Military – The use of computers in the development of weapons is a major landmark in the development of any army. Computers today are being used in global positioning systems (GPS) to track enemy locations, as well as to know what is going on in most parts of the earth. Computers are also being employed in the military as autopilots for unmanned aircraft in wars. Also, use of computers in war projections has aided many armies in attaining victory in wars. There are several other uses of computers in any military.

Communication – Here computers are used to aid communication by enhancing the information technology strengths of computers. Computers can transfer information between its parts and from one place to another at a very high speed, so today we have communication satellite technologies, Very Small Aperture Terminals (VSAT) technologies, Global System for Mobile Communication (GSM) technologies, etc in existence with each technology making a useful use of one or more qualities of computers.

Medicine – Computers are presently being employed in medicine especially in form of expert systems to aid in medical diagnosis and to help increase the productivity of medical practitioners. These expert system help to make the service(s) of a medical expert available to more and more people within the same

period of time as these systems can ask a patient a series of questions concerning his/her ill health and then diagnose the patient based on the complaints given.

**Engineering** – Computers are being employed in engineering mainly for designs and manufacturing. Software now exists for Computer aided designs (CAD) and Computer Aided Manufacturing (CAM) that helps to solve a great deal of problems in this area.

Architecture – In architecture today, computers are being employed for the development of plans and models. Computer aided design software e.g. AutoCAD helps architects develop with much ease all types of drawings and plans. It also helps them in the projection of the strength of materials and buildings and to visualize structures pictorially before they are being laid on the earth.

Accounting and Statistics – Computers are used to reduce the workload on accountants and statisticians as computers have the ability to perform several calculations in a very short time and with great efficiency and accuracy. The application of computers in the financial and accounting world remains an important factor for the existence of these fields. Examples of software that are useful in these fields are: Microsoft Excel, Standard Package for Scientists and Statisticians (SPSS) etc.

**Banking** – In the banking sector of today, e banking is the order of the day. Computers have made banking transactions much easier and banks today can attend to more customers within a very short time. This sector of human endeavour takes advantage of the speed and storage capabilities of computers.

Commerce – At the onset of time, for commerce (i.e. buying and selling) to take place, the buyer and the seller has to be together physically. Today the application of computers in commerce has introduced e-commerce that has greatly eased buying and selling. Here the buyer and the seller don't have to see each other, all they do is to buy and sell over a computer network such as the Internet.

**Agriculture** – Computers are being used in agriculture for projections and also for records keeping, though lately, they are being employed to carry out more complex tasks that require expertise.

Word Processing and Desktop Publishing – This is perhaps the most common area of application of computers. Several software have been developed to perform tasks in this areas, examples include Microsoft Word, Corel WordPerfect and a host of other software.

Power Generation, Space Works (Space Research), Science Development, Finance, Bookkeeping, Economics, Politics, Journalism,

Aeronautics, Automobiles and several other areas of human expertise has been positively affected by the use of computers. One can conclude that any field of human endeavor in today's world that is not successfully aided by the use of computers does not contribute much to human existence as all fields of human endeavor that contribute to human existence makes use of computers in one way or the other.

#### 1.2 AIMS AND OBJECTIVES OF THE STUDY

This project work aim primarily at improving the techniques of record keeping and computation in a car sell outlet and thus improving the overall performance of the outlet. Hence taking effective decision. It intends to encompass the specific methodology and procedure employed in a car sell outlet. It also intends to provide managers a powerful skill or approach for solving problems associated with storage of large volumes of records, as well as the application of scientific methods to complex problems arising in the day to day buying and selling of cars.

## **Objectives of the Study**

The objectives of this project are to provide managers ingenious skills of managing effectively their car sale outlet(s), and to develop and implement a structured and computerized system for computation and record keeping. This system will involve the use of combined utilization of the mathematical techniques and storage facilities of personal computers to assist managers in

taking marketing, purchasing and management decision and producing intended results in shorter time, more accurately and effectively.

In order to achieve this, customized computer system software will be developed to simulate the common processes involved in the management of a car sell outlet and enhance the managers' effectiveness, consistency and decision making process by very high speed and accurate use of the microprocessor of the personal computers.

#### 1.3 SCOPE AND LIMITATION OF THE STUDY

Considering the problems identified above, it is difficult to develop immediately a system, which will cover all the problems facing car sell outlets. For this reason, our study is focussed on the ineffectiveness of the record keeping approach and its computerization. This is because ot its importance for instance that it is taken as the pillar of every sale outlet and even most organisations. Its computerization can even allow the control of the entire system.

Another important reason is that the growth of every organisation can be measured through the effectiveness of its services and this in turn depends largely on the effectiveness and reliability of the methods of storing its growing data records.

#### 1.4 PROGRAMMING LANGUAGE USED

The programming language used in the development work is Microsoft Visual Basic version 6.0. This language is used so that one can take advantage of its

ability to communicate effectively with databases as well as its consistence in computing and output of results. The ease of use of the language is also capitalized on during the development process.

## **CHAPTER TWO**

#### BRIEF OVERVIEW OF MUSTAPHA CAR SALE OUTLET

#### 2.1 BRIEF HISTORY OF MUSTAPHA MOTORS

Mustapha motors was established in 1992.

Before the inception of the company, the founder of the company, Alhaji Ali Kankara was a dealer in fertilizer products, but with the looks of things then and considering the market formation of Minna, he decided to shift his trading line to car sales. He named the company Mustapha Motors, a name after his first son - Mustapha. He started out with about five (5) cars and the company continued to grow progressively to its present state.

The five cars owned by the company at the onset belonged to one person, but thereafter, the company continued to register more members with each member of the company owning a specific number of cars, some with one car and others with several cars.

At the moment, Mustapha Motors has about one hundred to one hundred and fifty cars at all time for sale. All cars belong to different members of the company.

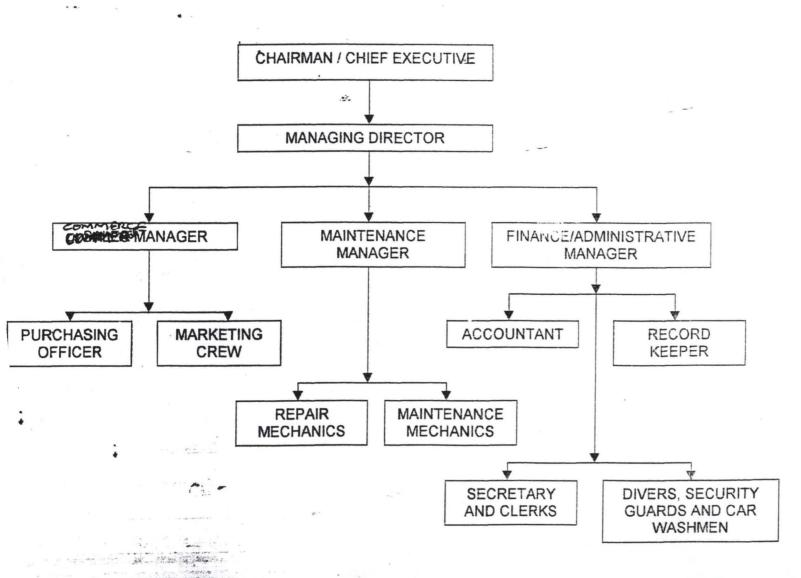
#### 2.2 ORGANISATIONAL STRUCTURE

On the organisational structure of Mustapha Motors, the owner and founder of the company, in person of Alhaji Ali Kankara is the chairman and chief

executive of the company. Reporting to the chairman is the managing director of the company. Below the managing director are three managers, who are the heads of their respective departments. The managers and the offices under them are highlighted below:

- Manager Commerce: This is the office of the head of the commerce department. The offices under this office are the offices of the purchasing officer and the office of the marketing crew respectively.
- Manager Maintenance Operations: Heads the maintenance operations department. This department is composed mainly of the offices of the maintenance mechanics which maintain cars in good shape while in the garage/showroom and, the office of the repair mechanics. The repair mechanics carry out repair on cars (mostly used cars) that develop one or more minor problem(s) before purchase, during transportation or while under the custody of the company.
- Manager Finance and Administration: This is the office of the personnel officer of the company. Reporting to this office are the offices of the accountant of the company, the office of the record keeper, all secretaries of the company, and the office of the drivers, security guards and car wash men.Below is a pictorial representation of the organogram structure of the hierarchy of the offices in the company.

# ORGANOGRAM STRUCTURE FOR MUSTAPHA MOTORS



#### 2.3 HIGHLIGHTS OF CAR SALE OUTLETS

Most car sell outlets operate on retail sales of cars. Some car sell outlets engage in the sales of used cars (popularly known as *TOKUNBO CARS*, while some others stock only new cars. We also have a number of car sell outlets that have both new and used cars in their showrooms. Depending on the management of the car sell outlet and the general objectives of the company, some car sell outlets market different brands of cars from just one manufacturer, while others market different brands of cars from different car manufacturers.

The sources of stock for car sell outlets usually differs, though most car sources in Nigeria today are through imported sources as Nigeria has not started production of cars - the best we have so far are assembly of automobiles. Some car sell outlets purchase their wholesale stock from car manufacturers directly, while others purchase theirs through middlemen.

Whatever brand, make or age (old or new) of cars that a car sell outlet has, one thing is common between all car sell outlets, and that is records of incoming and outgoing cars. These records are kept in different formats, on different platforms and in different ways as methods of record keeping depend on the size and mode of operation of the company.

#### 2.4 REASONS FOR SYSTEM DEVELOPMENT

For any company, as the company grows larger and more complex in operations, especially as the population of data begins to rise, manual systems of operations begins to reveal their loopholes in terms of consistency, accuracy,

effectiveness and in several other areas. With continuous growth, these manual systems of operations fail to the insignificant. At this juncture, every good company management will seek out better ways of operation. Around the helping corner is information technology, which seeks to help these companies automate their operations to make things faster, more effective, more reliable and of course all operations become more portable.

Mustapha motors is not in any way and exception to these operational flaws indicated above, and at the moment the company has well over a hundred cars in stock with regular sales and a non stop supply flow. As the office becomes more busy, the volume of papers is on the increase and presently, the office is having a lot of problems keeping the files containing the photocopies of records of sold vehicles as the quantity is getting out of hand. This problem of volume also makes the searching of a particular record very difficult.

Due to the above setbacks, a system development is required and very important for the company to maintain its integrity of speed of service, accuracy and generally its good reputation.

## **CHAPTER THREE**

#### SYSTEM ANALYSIS AND DESIGN

#### 3.1 ANALYSIS OF THE CURRENT MANUAL SYSTEM

The current method of record keeping in Mustapha motors is totally based on manual processes. Below is a brief of the processes involved in the acquiring and sale of a vehicle with more emphasis on the manual methods of operations.

The manual method of keeping records is the technology being employed in Mustapha motors today. This comprises of the usual methods of keeping records of cars coming in and cars going out in manual records of files and folder files. Below is a brief explanation of the process.

When a new car arrives, the owner will submit the original particulars of the vehicle to the office of the managing director of the company through the proper channels. This channel includes a legal agreement between the company and the owner of the vehicle. After this has been done, the office of the managing director will issue a sticker of the company to the owner of the vehicle in a situation where the owner of the vehicle does not have a file of dealership with the company. At this juncture, the ownership of the car will be transferred to the company - i.e. Mustapha motors. A new file is at this juncture opened for the car. The file contains the particulars of the car, as well as the maintenance records of the car.

While the car remains under the custody of the company, the company is responsible for the maintenance of the vehicle through the maintenance department specified in the organogram structure above. Any form of depreciation in the vehicle becomes a liability that the company will be responsible for. Also, the security of the car becomes a sole duty of the company, as the company at this point is liable for the loss or theft of the vehicle or any of the parts of the vehicle. From the time of the issuance of a company sticker to the owner of the vehicle, the vehicle continues to be a property of the company, and this is so until the vehicle is being sold.

Once a prospective buyer comes the way of the company and negotiates for the vehicle, he is expected to make full payment for the vehicle at the agreed time. After this has been done, the ownership of the vehicle is being transferred to the buyer and the buyer is being handed over the documents of the car and a receipt of purchase.

When the car has been finally sold, the initial owner of the car i.e. the dealer that brought the car to the company will pay the company an amount of three thousand naira (N3, 000. 00k) only for the issuance of the purchase receipt and invoice. The initial owner of the vehicle also settles the company as regards any money that was spent on the car while it was in the possession of the company. The expenses are being shared between the initial owner of the car and the company at a ratio that must have been agreed upon and stated in the legal agreement signed when the car was being handed over to the company by the initial owner. Thereafter, a photocopy of the duly certified particulars of the

vehicle will be kept with the company for record purposes and the original documents and the original receipt of purchase is given to the new owner i.e. the buyer of the vehicle.

#### 3.2 PROBLEM IDENTIFICATION

Since the inception of the company, several dealers have joined and quitted the company, and the company remains. Also, the company has received and sold several vehicles from these numerous dealers. These said sold vehicles do not in any way include the vehicles bought by the company from its market source(s) and sold to its customers.

As more and more cars are being bought or brought in by dealers and sold by the company, the company keeps photocopies of the records of these vehicles. These photocopies are usually being kept for record purposes and later references. With the increasing number of total deals already carried out by the company, the volume of these kept photocopies is on the constant increase. Today, the volume of the stored photocopies in the record section has increased so much that it is gradually getting out of hand. Searching of a particular record is also a very big problem as one has to manually search through a whole bulk of folders and files before one can locate the particular car record that is being searched. This problem has now become a source of concern for the management of the company and has made the administration of the company more tedious. As searching and record keeping becomes a major problem for

the company, it is eminent that this problem will in one way or the other affect the efficiency and management of the company.

Having taken a careful look at the problem facing the company as stated above, the general computerisation of the keeping of records of the company is a possible and feasible solution to the arising problem. This involves a new computerised system that is expected to handle the records of individual vehicles as they come in, their stay under the custody of the company and their outward movement from the company. Once these have been solved, then the major problem of the company would have been removed and the efficiency of the company is bound to improve in the absence of these problems.

#### 3.3 BENEFITS OF THE AUTOMATED SYSTEM

Of the several benefits and advantages associated with the automation of any system, the few that will be of great advantage to the system at hand will be specified below.

- Faster access to information: The new automated system provides a much more fast access to information. This is especially true for records of vehicles that have been sold over a long period of time. When trying to search through all the available records for a particular record, the new automated system makes such operations faster.
- Cost effectiveness: The new automated system provides the management with information for effective planning and it reduces workload significantly. The automated system also helps to store the data in the

physical storage area of the computer, thus increasing the convenience of processing such data. These whole lots of advantages are provided at a cheap and reasonable cost.

- The automated system brings about new innovations and allows the staff of the company more time of their own to come up with other new innovations in other sectors of the company.
- The automated system allows for a free and easier assessment of operations and sales. It makes it easier to check through the list of records of cars sold and make necessary assessment and decisions that can positively affect the activities of the company.
- The automated system makes the correction of mistakes easier and neater.
- The automated system provides an efficient and reliable digital security that prevents unauthorised personnel from accessing restricted data.
- The new automated system helps to store information for a longer time with the quality of storage being kept intact i.e. there is no depreciated quality of the physical data storage formats.
- The new automated system helps reduce the bulk of papers in the record storage section. This advantage is brought about by the storage of most (or all) records of incoming and outgoing vehicles in the computer system. It also helps to put all the stored data in one compact and easy to access physical position. This makes transfer and movement of the records from one location to another easier.

#### 3.4 SYSTEM DESIGN

The software design is broken down below and given as follows:

- **3.4.1 Input Design:** The design of the data input module has provision for several sets of data input, they are briefly outlined below.
  - Incoming Vehicles: There is a provision for the input of records of incoming vehicles. This record includes the chassis number of the vehicle, the engine number of the vehicle, the date the vehicle was purchased (if purchased) and the dealer from whom the vehicle was purchased (if not purchased from the manufacturer). The price the vehicle was purchased (if available) and the proposed minimum sale price of the vehicle will also be included in the input data. Other input data includes the day the vehicle was brought into the company (i.e. the day it came under the custody of the company), the colour of the vehicle, the make of the vehicle and the model of the vehicle. The state of the vehicle and the grade of the vehicle (if the vehicle is not a new one) will also be included in the input data. Also included in the input data are a brief about some deformities and irregularities in the vehicle and a general remark about the vehicle from the maintenance manager and the sales manager respectively.
- Vehicle maintenance cost: Like all other machines, vehicles if left unused for a while might start to get weaker as some of its parts were designed for constant work. With effect to this problem, vehicles in a sell outlet has to

be checked regularly and some preventive maintenance has to be carried out on them for them to remain in good shape. This module allows the record keeper to input and keep records of all preventive maintenance cost incurred on the vehicle while the vehicle is under the custody of the company. This sub module allows the operator to enter the date the preventive maintenance was carried out on the vehicle, the exact maintenance work that was carried out on the vehicle, the total cost of the maintenance and a remark from the maintenance manager.

Vehicle repair cost: Like the vehicle maintenance cost sub module, the vehicle repair cost sub module allows the operator to input all the cost incurred on corrective maintenance on the vehicle in situations where some of the vehicle parts damaged while the vehicle is under the custody of the company. This sub module allows the operator to enter the date the corrective maintenance was carried out on the vehicle, the exact maintenance work that was carried out on the vehicle, the total cost of the maintenance work and a remark from the maintenance manager.

Vehicle sales: This sub module allows the company to document the sales of vehicles. In this sub module, the operator or the user of the software will have to input the engine number of the vehicle and the chassis number of the vehicle. The software automatically searches for other records of the vehicle and makes them available immediately to the user. These records also include the total amount of money spent on preventive and corrective maintenance respectively. The user is allowed to enter the

price at which the car is being sold and a few details about the buyer, if available. At this point, the software tags that particular vehicle as one that is no longer under the auspices of the company. When entering the engine number and chassis number of a vehicle to be sold, if the user enters a combination of engine and chassis numbers that does not exist in its database of available vehicles, it checks its database of sold vehicles. If it does not find a match for that combination in the database of sold vehicles, it signifies the user that the car does not and never existed in the company. If on the other hand the software searches its database of sold vehicles and finds the specified combination of engine and chassis number, it notifies the user that the specific vehicle whose numbers are entered has been sold off.

- **3.4.2 Output Design:** The output design of the system has the following parts incorporated in it:
- Report of Vehicle Sales: This report shows the list of vehicles that has been sold off. It can show the list of sold vehicles on monthly or on annual basis based on the choice of the user. This report also shows the documented price that each vehicle was sold for.
- Report of Vehicle Repair Costs: This report or sub module reveals the amount of money spent on corrective maintenance. It has the ability to display these costs on a particular car or the total sum of money spent on repairs as a whole.

- Report of Vehicle Maintenance Costs: This sub module allows the user see the amount of money spent on preventive maintenance on vehicles in the company. Like the report of repair costs, it can allow the user to see the total amount of money spent on preventive maintenance of a particular vehicle or the total amount of money spent on preventive maintenance.
- Report of the Vehicles in the Possession of the Company: This sub module reveals the list of all the vehicles in the possession of and under the custody of the company at the particular moment. It reveals the date each vehicle came under the custody of the company and the owner of the vehicle.

- Report of the Total Cost of a Particular Vehicle: This sub module allows the user or operator to view the total cost that has been incurred on a particular vehicle. This cost includes the cost price of the vehicle, all money spent on the repair of the vehicle (if any), all money spent on the maintenance of the vehicle (if any) and any other miscellaneous money spent on the vehicle.
- Report of all Vehicles that has passed through the Company: This report or sub module allows the user or operator to view a comprehensive list of all the vehicles that has passed through the company. This list shows all vehicles that have at one time or the other been under the possession of the company. This allows the management to easily make an evaluation of the progress of the company as well as an insight into all the specific

#### **CHAPTER FOUR**

#### SOFTWARE DESIGN

#### 4.1 SYSTEM REQUIREMENTS

The proposed system is a system that makes constant use of its database due to the fact that most of its data is being stored in a database and the software has facilities for processing and reporting data from the database. The system also possesses the ability of handling run time calls to and from the database from the application end user while maintaining the integrity of the system. After a proper study of the developed system, the following was reached as a conclusion for the minimum system requirements for the software to function effectively and maintain its integrity and efficiency.

- A system with a hard disk storage size of at least five (5) gigabytes.
- The computer system's memory capacity should be at least 64 megabytes (MB) for efficiency and speed.

- The computer system should have a processor speed of at least 233 MHz.
- The computer system should have a 3.5 floppy disk drive so diskette backup of the data will be possible.
- An uninterrupted power supply (UPS) unit, which will keep the computer system on and working in the event of power failure from the power source. This is needed so that the software can close normally always and thus ensure that data is kept safe and intact.

System Testing (Integration Testing): This was the final testing stage that the software passed through. At this testing stage, efforts were made more on finding errors in the design and the coding of the software. This testing stage was also concerned with the validation of the results that were yielded when the system was being used for what it has been designed for. At this stage, the data used to test the software were the same as those used in the old system and their respective results were compared. Also, data already processed by the old procedure was worked upon by the new procedure.

#### 4.3 SOFTWARE RESULTS/OUTPUT

Below are some pictorial highlights of the software usage and output generated from the software:

Fig 4.1 Main Menu




Fig 4.2 Incoming Vehicles

FRM.INPUT.INCOMING VEHICLES	-UX
INC	COMING VEHICLES
CHASSIS NUMBER ENGINE NUMBER PURCHASE DATE PURCHASE PRICE MINIMUM SALE PRICE DATE BROUGH TO	DEALER NAME ADDRESS
COMPANY VEHICLE COLOUR  VEHICLE MAKE  VEHICLE MODEL  CAR AGE  REMARK	IF NOT NEW VEHICLE  STATE  GRADE
DELETE ADD NEV	V SAVE CLOSE CHECK

Fig 4.3 Vehicle Sales Form

FRM.INPUT.VEHICLE SOLD
VEHICLE SALES
CHASSIS NUMBER ENGINE NUMBER TOTAL MAINTENANCE COST PREVENTIVE + CORRECTIVE SELLING PRICE SELLING DATE  BUYER DETAILS NAME ADDRESS PHONE NUMBER
SAVE CLOSE FIND

Fig 4.4 Report of Vehicles that have passed through the company

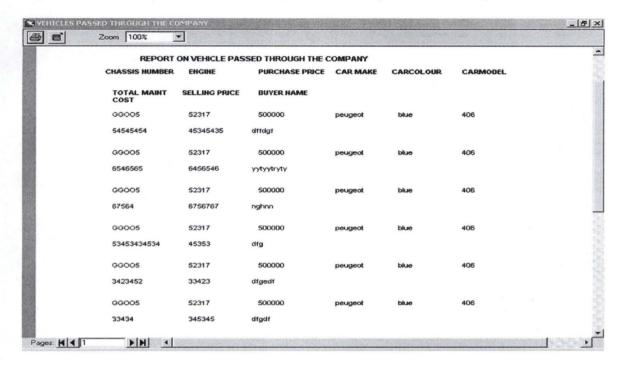


Fig 4.5 List of Vehicles in the possession of the company




Fig 4.1 is a pictorial representation of the main menu of the software. It has two main sub menus, one for Input data files and the other for view of the various reports.

Fig 4.2 shows the form used while registering new vehicles. All the necessary data of the incoming vehicle will be entered into this form, and the computer will save the data in its database.

Fig 4.3 shows the form used to register vehicle sales. Like the incoming vehicle form, all the necessary data will be input in the form, and the software will store all the relevant information about the sold vehicle in its database. Only vehicles that are in the possession of the company will be allowed in this form.

Fig 4.4 reveals the list of all the vehicles that have passed through the company at one time or the other. This report lists vital information about the company, as well as the name of the customer that purchased the vehicle.

Fig 4.5 is a list of the vehicles in the possession of the company. All the vehicles will be listed in this form.

It should be noted that all the various lists of vehicles specified above contain more data than was revealed.

## **CHAPTER FIVE**

#### **GENERAL OBSERVATIONS AND RECOMMENDATIONS**

#### 5.1 GENERAL OBSERVATIONS

As a student of Mathematics and Computer Science, I observe that our focus among others should be establishing the fact that all manual operations in any organisation will yield better and timely results if they were automated. The car sale outlet that we looked into in this project is in no way an exception.

The awareness of the fact that automation of activities will undoubtedly improve the activities of a car sale outlet gave birth to the idea of this project work, as software development is a continuously growing area of computer science.

Software development is an area that is so broad that no one software can be developed that it will automate every area of human activities. Nevertheless, it is possible to develop software to meet specific and defined areas of human activities.

This project has thus revealed the fact that automation can go a long way to reduce the stress and improve efficiency of car sale outlet managers while on the job. The software developed can be used for the effective and efficient management of any car sale outlet. The prove of this is in the results got from the software execution.

## 5.2 RECOMMENDATION

As a result of the above general observations, I believe it is critical to focus on the development of software to automate human activities, so that more work can be done per unit of time. This additional job that can be done per unit of time can also be realised with more efficiency. Since software can greatly improve human efficiency, car sale outlet management is not an exception. Therefore, more tools and software should be developed for automating human activities, especially in the areas of the development of car sale outlet management systems.

# **REFERENCES**

E. C. Oliver and R. J. Chapman: Data processing

UNILAG Manual (1990): Introduction to System analysis and

Design IPCT

R. W. Brightmen and J. M. Dimsd: Using Computers in an Information age

Holmes B. J. (1989)

Computer Science, third Edition

London: DP publications Ltd.

### **APPENDIX**

#### **PROGRAM CODES**

## Code for frmincomingvehicles

Private Sub cmdcheck\_Click()
With Data1.Recordset
.MoveFirst
While Not .EOF

If UCase(Trim(Text1.Text)) = !chassisnumber Then

Text2.Text = !enginenumber

Text3.Text = !purchasedate

Text4.Text = !purchaseprice

Text5.Text = !minimumsellingprice

Text6.Text = !datereachedcompany

Text7.Text = !carcolour

Text8.Text = !carmake

Text9.Text = !carmodel

Text10.Text = !carage

Text11.Text = !remark

Text12.Text = !State

Text13.Text = !grade

Text14.Text = !dealername

Text15.Text = !dealeraddress

End If

.MoveNext

Wend

End With

End Sub

Private Sub cmdclose\_Click()

Me.Hide

End Sub

Private Sub cmddelete Click()

On Error Resume Next

Data1.Recordset.Delete

If Not Data1.Recordset.EOF Then

Data1.Recordset.MoveNext Elself Not Data1.Recordset.BOF Then Data1.Recordset.MovePrevious 'Else 'msg "THIS WAS THE LAST RECORD IN THE TABLE IN THE TABLE" End If End Sub Private Sub cmdsave Click() With Data1.Recordset .MoveFirst While Not .EOF If !chassisnumber = UCase(Trim(Text1.Text)) Then MsgBox "THIS CAR ALREADY EXIST !!!" Text1.SetFocus Exit Sub Elself !chassisnumber <> UCase(Trim(Text1.Text)) Then Elself .EOF Then .AddNew !chassisnumber = UCase(Trim(Text1.Text)) !enginenumber = UCase(Trim(Text2.Text)) !purchasedate = Val(Trim(Text3.Text)) !purchaseprice = Val(Trim(Text4.Text)) !dealername = UCase(Trim(Text14.Text)) !dealeraddress = UCase(Trim(Text15.Text)) !minimumsellingprice = Val(Trim(Text5.Text)) !datereachedcompany = Val(Trim(Text6.Text)) !carcolour = UCase(Trim(Text7.Text)) !carmake = UCase(Trim(Text8.Text)) !carmodel = UCase(Trim(Text9.Text)) !carage = Val(Trim(Text10.Text)) !State = UCase(Trim(Text12.Text)) !grade = UCase(Trim(Text13.Text)) !remark = UCase(Trim(Text11.Text)) .Update End If Wend **End With** Text1.Text = "" Text2.Text = "" Text3.Text = "" Text4.Text = "" Text5.Text = "" Text6.Text = ""

Text7.Text = ""

```
Text8.Text = ""
Text9.Text = ""
Text10.Text = ""
Text11.Text = ""
Text12.Text = ""
Text13.Text = ""
Text14.Text = ""
Text15.Text = ""
End Sub
Private Sub Form Load()
Text1.Text = ""
Text2.Text = ""
Text3.Text = ""
Text4.Text = ""
Text5.Text = ""
Text6.Text = ""
Text7.Text = ""
Text8.Text = ""
Text9.Text = ""
Text10.Text = ""
Text11.Text = ""
Text12.Text = ""
Text13.Text = ""
Text14.Text = ""
Text15.Text = ""
Data1.DatabaseName = App.Path & "\vehiclesalesdb"
Data1.RecordSource = "tincomingcars"
End Sub
Private Sub Text1_KeyDown(KeyCode As Integer, Shift As Integer)
'With Data1.Recordset
  '.MoveFirst
'While Not .EOF
'If Text1.Text = !chassisnumber Then
'If KeyCode = 13 Then
'KeyCode = 0
'Else
'SendKeys "{tab}"
'End If
  'Text2.Text = !enginenumber
  'Text3.Text = !purchasedate
  'Text4.Text = !purchaseprice
  'Text5.Text = !minimumsellingprice
  'Text6.Text = !datereachedcompany
  'Text7.Text = !carcolour
```

'Text8.Text = !carmake

'Text9.Text = !carmodel

'Text10.Text = !carage

'Text11.Text = !remark

'Text12.Text = !State

'Text13.Text = !grade

'Text14.Text = !dealername

'Text15.Text = !dealeraddress

'End If

'.MoveNext

'Wend

'End With

End Sub

#### Code for vehiclesold

'Option Explicit

Dim summaintcost1 As Double Dim summaintcost2 As Double

Private Sub cmdclose\_Click()

Me.Hide

End Sub

Private Sub cmdfind Click()

With Data1.Recordset

.MoveFirst

While Not .EOF

If UCase(Trim(Text1.Text)) = !chassisnumber And Text2.Text = !enginenumber Then

UCase(Trim(Text4.Text)) = !sellingprice

UCase(Trim(Text8.Text)) = !sellingdate

UCase(Trim(Text5.Text)) = !buyername

UCase(Trim(Text6.Text)) = !buyeraddress

UCase(Trim(Text7.Text)) = !phonenumber

End If

.MoveNext

Wend

End With

summaintcost1 = 0

```
summaintcost2 = 0
With Data3.Recordset
  .MoveFirst
10 If .EOF Then
    MsgBox "THIS CAR DOES NOT HAVE ANY MAINTENANCE COST"
    Exit Sub
  Elself UCase(Trim(Text1.Text)) = !chassisnumber Then
    summaintcost1 = summaintcost1 + !maintenancecost
    .MoveNext
    MsaBox "e1"
    GoTo 10
  Else
    .MoveNext
    MsgBox "2nd record"
    GoTo 10
  End If
End With
With Data4.Recordset
  .MoveFirst
20 If .EOF Then
       Exit Sub
  Elself UCase(Trim(Text1.Text)) = !chassisnumber Then
    summaintcost2 = summaintcost2 + !maintenancecost
    .MoveNext
    MsgBox "e2"
    GoTo 20
  Else
    .MoveNext
    GoTo 20
  End If
End With
Text3.Text = summaintcost1 + summaintcost2
End Sub
Private Sub cmdsave Click()
With Data1.Recordset
  .MoveFirst
  While Not .EOF
  If !chassisnumber = UCase(Trim(Text1.Text)) Then
  MsqBox "THIS CAR ALREADY EXIST !!!"
  Text1.SetFocus
  Exit Sub
  Elself !chassisnumber <> UCase(Trim(Text1.Text)) Then
  .MoveNext
```

```
Elself .EOF Then
  .AddNew
  !chassisnumber = UCase(Trim(Text1.Text))
  !enginenumber = UCase(Trim(Text2.Text))
  !totalmaintcost = Val(Trim(Text3.Text))
  !sellingprice = Val(Trim(Text4.Text))
  !buyername = UCase(Trim(Text5.Text))
  !buyeraddress = UCase(Trim(Text6.Text))
  !phonenumber = UCase(Trim(Text8.Text))
  !sellingdate = Val(Trim(Text8.Text))
  .Update
  End If
  Wend
End With
Text1.Text = ""
Text2.Text = ""
Text3.Text = ""
Text4.Text = ""
Text5.Text = ""
Text6.Text = ""
Text7.Text = ""
Text8.Text = ""
End Sub
Private Sub Command1_Click()
End Sub
Private Sub Form Activate()
Text1.SetFocus
Text1.Text = ""
Text2.Text = ""
Text3.Text = ""
Text4.Text = ""
Text5.Text = ""
Text6.Text = ""
Text7.Text = ""
Text8.Text = ""
End Sub
Private Sub Form Load()
  Data2.DatabaseName = App.Path & "\vehiclesalesdb"
Data2.RecordSource = "tincomingcars"
Data1.DatabaseName = App.Path & "\vehiclesalesdb"
Data1.RecordSource = "tsale"
```

Data3.DatabaseName = App.Path & "\vehiclesalesdb" Data3.RecordSource = "tmaintenance" Data4.DatabaseName = App.Path & "\vehiclesalesdb" Data4.RecordSource = "trepair"

#### End Sub

Private Sub Text1\_LostFocus()
With Data2.Recordset
 .MoveFirst

5 If .EOF Then
 MsgBox "THIS CAR DOES NOT EXIT"
 Exit Sub
 Elself UCase(Trim(Text1.Text)) = !chassisnumber Then
 Text2.Text = !enginenumber
 'Text4.SetFocus
 Else
 .MoveNext
 GoTo 5
 End If
 End With

End Sub

## Code frmvehicle repaircost

Private Sub cmdclose\_Click()
Me.Hide
End Sub

Private Sub cmdsave\_Click()
With Data1.Recordset
.MoveFirst
While Not .EOF
If !chassisnumber = UCase(Trim(Text1.Text)) Then
MsgBox "THIS CAR ALREADY EXIST !!!"
Text1.SetFocus
Exit Sub
Elself !chassisnumber <> UCase(Trim(Text1.Text)) Then
.MoveNext
Elself .EOF Then
.AddNew
!chassisnumber = UCase(Trim(Text1.Text))

```
!enginenumber = UCase(Trim(Text2.Text))
  !correctivemaintdate = Val(Trim(Text3.Text))
  !maintenancenature = UCase(Trim(Text4.Text))
  !maintenancecost = Val(Trim(Text5.Text))
  !remark = UCase(Trim(Text6.Text))
  .Update
  End If
  Wend
End With
Text1.Text = ""
Text2.Text = ""
Text3.Text = ""
Text4.Text = ""
Text5.Text = ""
Text6.Text = ""
End Sub
Private Sub Command1 Click()
frmvehiclesold.Show
End Sub
Private Sub Form Load()
Text1.Text = ""
Text2.Text = ""
Text3.Text = ""
Text4.Text = ""
Text5.Text = ""
Text6.Text = ""
'Text1.Text = frmincomingvehicle.Text1.Text
'Text2.Text = frmincomingvehicle.Text2.Text
Data2.DatabaseName = App.Path & "\vehiclesalesdb"
Data2.RecordSource = "tincomingcars"
Data1.DatabaseName = App.Path & "\vehiclesalesdb"
Data1.RecordSource = "trepair"
End Sub
Private Sub Text1 LostFocus()
With Data2.Recordset
  .MoveFirst
  'While Not .EOF
10 If .EOF Then
    MsgBox "THIS CAR DOES NOT EXIT"
    Exit Sub
   Elself UCase(Trim(Text1.Text)) = !chassisnumber Then
    Text2.Text = !enginenumber
    Text4.SetFocus
```

Else .MoveNext GoTo 10 End If

'.MoveNext
' Wend
End With
End Sub

Text6.Text = ""

End Sub

## Code for frmvehiclemaintcost

Private Sub cmdclose\_Click() Me.Hide End Sub

Private Sub cmdsave Click() With Data1.Recordset .MoveFirst While Not .EOF If !chassisnumber = UCase(Trim(Text1.Text)) Then MsgBox "THIS CAR ALREADY EXIST !!!" Text1.SetFocus Exit Sub Elself !chassisnumber <> UCase(Trim(Text1.Text)) Then .MoveNext Elself .EOF Then .AddNew !chassisnumber = UCase(Trim(Text1.Text)) !enginenumber = UCase(Trim(Text2.Text)) !preventivemaintdate = Val(Trim(Text3.Text)) !maintenancenature = UCase(Trim(Text4.Text)) !maintenancecost = Val(Trim(Text5.Text)) !remark = UCase(Trim(Text1.Text)) .Update End If Wend End With Text1.Text = "" Text2.Text = "" Text3.Text = "" Text4.Text = "" Text5.Text = ""

Private Sub Command1\_Click() frmvehiclerepaircost.Show End Sub

Private Sub Form\_Load()
Text1.Text = ""
Text2.Text = ""
Text3.Text = ""
Text4.Text = ""
Text5.Text = ""
Text6.Text = ""
'Text1.Text = frmincomingvehicle.Text1.Text
'Text2.Text = frmincomingvehicle.Text2.Text
Data2.DatabaseName = App.Path & "\vehiclesalesdb"
Data1.DatabaseName = App.Path & "\vehiclesalesdb"
Data1.RecordSource = "tincomingcars"
Data1.RecordSource = "tmaintenance"
End Sub

Private Sub Text1\_LostFocus()
With Data2.Recordset
.MoveFirst
'While Not .EOF

10 If .EOF Then
 MsgBox "THIS CAR DOES NOT EXIT"
 Exit Sub
 Elself UCase(Trim(Text1.Text)) = !chassisnumber Then
 Text2.Text = !enginenumber
 Text4.SetFocus
 Else
 .MoveNext
 GoTo 10
 End If

'.MoveNext
' Wend
End With
End Sub