## FEDERAL UNIVERSITY OF TECHNOLOGY, MINNA

## SOFTCOPIES OF PUBLICATIONS

NAME: Dr. Abdullateef Adewale Shittu
FILE NUMBER: PF 00963
DEPARTMENT: Quantity Surveying
SCHOOL: Environmental Technology

# **CONFERENCE PROCEEDINGS**

# INTERNATIONAL

# **PROCEEDING 1**

## Proceedings of the WABER 2015 Conference (Volume 1)

Accra, GHANA 10-12 AUGUST University of Ghana

Editors Semuel Laryea Rolne Leiringer



WEST AFRICA BULT ENVIRONMENT RESEARCH CONFERENCE



## West Africa Built Environment Research (WABER) Conference 2015

10-12 August 2015 University of Ghana Accra, Ghana

## Proceedings of the WABER 2015 Conference (Volume 1)

Editors Samuel Laryea Roine Leiringer



Proceedings of the West Africa Built Environment Research (WABER) Conference 2015 Volume 1

10th - 12th August 2015 in Accra, Ghana

Editors

Samuel Laryea, University of the Witwatersrand, Johannesburg, South Africa Roine Leiringer, The University of Hong Kong, Hong Kong

First published in 2015

978-0-620-66247-5(print) 978-0-620-66248-2(e-book)

The ISBN for this publication was provided by the National Library of South Africa. Legal deposits of the publication have been supplied to the National Library of South Africa, Library of Parliament, and other places of Legal Deposit.

© Copyright. WABER Conference. 2015. The copyright for papers in this publication belongs to authors of the papers.

Published by: West Africa Built Environment Research (WABER) Conference C/o Samuel Laryea School of Construction Economics and Management University of the Witwatersrand 1 Jan Smuts Avenue, Johannesburg, South Africa PO Box 20, Wits 2050 Tel: +27 78 172 6106 Email: samuel.laryea@wits.ac.za Website: www.waberconference.com

Declaration

All papers in this publication have been through a review process involving initial screening of abstracts, review of full papers by at least two referees, reporting of comments to authors, revision of papers by authors and re-evaluation of re-submitted papers to ensure quality of content.

## TABLE OF CONTENTS

Table of Contents	3
Foreword	225
Copyright Statement	v
Declaration of peer review and scientific publishing policy	vis
Review Panel	ix
Scientific Committee	xi
WABER Committee	xiii
Sponsors and Partners	xv
Prizes to be awarded at the WABER Conference 2015	XVII
Profile of Keynote Speakers	xix
Programme for WABER Conference 2015	2277
List of papers in Volume 1 of WABER 2015 Conference Proceedings	XXXV
Keynote Addresses	1
Conference Papers	31
Index of Authors	607
Index of Keywords	609



NEA ONNIM NO SUA A, OHU Symbol of knowledge, life-long education and continued quest for knowledge

## DECLARATION

## PEER REVIEW AND SCIENTIFIC PUBLISHING POLICY STATEMENT

10th August 2015

#### TO WHOM IT MAY CONCERN

I confirm that all papers in the WABER Conference Proceedings have been through a peer review process involving initial screening of abstracts, review of full papers by at least two referees, reporting of comments to authors, revision of papers by authors, and re-evaluation of re-submitted papers by the Scientific Committee to ensure quality of content.

It is the policy of the West Africa Built Environment Research (WABER) Conference that all papers must go through a systematic scientific and peer review process involving examination by at least two referees who are knowledgeable in the field. A paper is only accepted for publication in the conference proceedings based on the recommendation of the reviewers and the Scientific Committee.

The names and affiliation of members of the Review Panel and Scientific Committee for WABER Conference 2015 are published in the WABER Conference Proceedings and on our website www.waberconf.com

Papers in the WABER Conference Proceedings are published open access on the conference website to facilitate public access to the research papers and the wider dissemination of scientific knowledge.

Yours Sincerely,

18-up

Samuel Laryea, PhD University of the Witwatersrand, Johannesburg, South Africa Chairman of WABER Conference

VII

### REVIEW PANEL

We would like to express gratitude to the following people who conducted thorough scientific reviews of more than 100 papers submitted for WABER Conference 2015 and provided authors with constructive comments.

Dr Wisdom Kwawu, University of the Witwatersrand, South Africa Dr Roine Leiringer, The University of Hong Kong, Hong Kong Prof Will Hughes, University of Reading, UK Prof George Ofori, National University of Singapore, Singapore Dr Eziyi Ibem, Covenant University, Nigeria Dr Patrick Manu, University of the West of England, UK Dr Martin Tuuli, Loughborough University, UK Dr Kola Akinsomi, University of the Witwatersrand, South Africa Dr Fidelis Emuze, Central University of Technology, South Africa Dr Taibat Lawanson, University of Lagos, Nigeria Dr Abimbola Windapo, University of Cape Town, South Africa Dr Obinna Ozumba, University of the Witwatersrand, South Africa Dr Emmanuel Essah, University of Reading, UK Dr Olurotimi Kemiki, Federal University of Technology, Minna, Nigeria Dr Alex Opoku, South Bank University, UK Dr Stefan Gottlieb, Aalborg University, Denmark Dr Peter Raisbeck, University of Melbourne, Australia Dr Dominic Ahiaga-Dagbui, Robert Gordon University, Scotland Solomon Babatunde, Northumbria University, UK Dr Simon SD Smith, University of Edinburgh, Scotland Dr Daxuan Zhao · A-Star Science and Technology, Singapore Dr Li Qing, Singapore Dr Koech Cheruiyot, Gauteng City Regional Observatory, South Africa Dr Douw Boshoff - University of Pretoria, South Africa Dr Haruna Moda Musa, Manchester Metropolitan University, UK Dr Aaron Anvuur, Loughborough University, UK Martin Löwstedt, Chalmers University of Technology, Sweden Dr Johan Nyström, The Swedish National Road and Transport Research Institute, Sweden Vivien Chow, The University of Hong Kong, Hong Kong Dr Ajibade Aibinu, University of Melbourne, Australia Ebo Inkoom, The University of Hong Kong, Hong Kong Paula Cardellino, Universidad ORT Uruguay, Uruguay Kofi Agyekum, KNUST, Kumasi, Ghana Sarfo Mensah, Kumasi Polytechnic, Ghana Dr Chika Udeaja, Northumbria University, UK Dr Bernard Baiden, KNUST, Kumasi, Ghana Dr Naa Adjeley Ashiboe Mensah Doamekpor, KNUST, Kumasi Mr J. G. K. Abankwa, Central University College, Ghana Dr Kulomri J. Adogbo, Ahmadu Bello University, Nigeria

Joseph Buertey, Pentecost University College, Ghana Dr Noah Karley, Anglia Ruskin University, UK Josip Sertic, University of Zagreb, Croatia A/Prof Immaculata Nwokoro, University of Lagos, Nigeria Stephen B. Ajadi, Cranfield University, UK Dr Bekithemba Mpofu, The College of Estate Management, UK Prof Per Erik Eriksson, Luleå University of Technology, Sweden Dr Kola Ijasan, University of the Witwatersrand, South Africa Dr Jasper Mbachu, Massey University, New Zealand Tarila Zuofa, University of Westminster, UK Ir Dr Llewellyn C.M. Tang, University of Nottingham Ningbo, China Dr Ellis L.C. Osabutey, Middlesex University Business School, UK A/Prof Samuel Laryea, University of the Witwatersrand, South Africa

## SCIENTIFIC COMMITTEE

Dr Roine Leiringer, University of Hong Kong, Hong Kong Prof George Ofori, National University of Singapore, Singapore Prof Will Hughes, University of Reading, UK Dr. Ezivi O. Ibem, Covenant University, Nigeria Dr Ola Uduku, Edinburgh College of Art School of Architecture, Scotland Dr Patrick Manu, University of the West of England, UK A/Prof Immaculata Nwokoro, University of Lagos, Nigeria Dr Taibat Lawanson, University of Lagos, Nigeria Dr Abimbola Windapo, University of Cape Town, South Africa Dr Martin Tuuli, Loughborough University, UK Prof Koshy Varghese, Indian Institute of Technology, Madras, India Dr Ahmed Doko, Ahmadu Bello University, Nigeria Prof Kwabena A. Anaman, University of Ghana, Legon, Ghana Dr Kulomri J. Adogbo, Ahmadu Bello University, Nigeria Prof Stella Zubairu, Federal University of Technology, Minna, Nigeria Dr Emmanuel Essah, University of Reading, UK Prof D. R. Ogunsemi, Federal University of Technology, Akure, Nigeria Dr Olurotimi Kemiki, Federal University of Technology, Minna, Nigeria Prof Chimay Anumba, Penn State University, USA Dr Alex Opoku, South Bank University, UK Dr Noah Karley, Anglia Ruskin University, UK Dr Cynthia Adeokun, Colman Architects Ltd., London, UK Prof Kabir Bala, Ahmadu Bello University, Nigeria Mr Sarfo Mensah, Kumasi Polytechnic, Ghana Dr Stefan Gottlieb, Aalborg University, Denmark Paula Cardellino, Universidad ORT Uruguay, Uruguay Dr Obinna Ozumba, University of the Witwatersrand, South Africa Dr Jasper Mhachu, Massey University, New Zealand Dr Wisdom Kwawu, University of the Witwatersrand, South Africa Dr Dominic Ahiaga-Dagbui, Robert Gordon University, Scotland Dr Ajibade Aibinu, University of Melbourne, Australia Dr Aaron Anvuur, Loughborough University, UK Dr Kola Akinsomi, University of the Witwatersrand, South Africa Dr Sena Agyepong, Ashesi University College, Ghana A/Prof Samuel Laryea, University of the Witwatersrand, South Africa

## WABER COMMITTEE

The West Africa Built Environment Research (WABER) Committee comprises of the following persons:

A/Prof Samuel Laryea, University of the Witwatersrand, South Africa Dr Sena A. Agyepong, Ashesi University College, Ghana Dr Emmanuel Essah, University of Reading, UK Dr Taibat Lawanson, University of Lagos, Nigeria Dr Cynthia Adeokun, Colman Architects Ltd., London, UK Prof Anny Nathaniel Aniekwu, University of Benin, Nigeria Prof Kabir Bala, Ahmadu Bello University, Nigeria Mr Afolabi Dania, University of Reading, UK Mr Damilola Ekundayo, Oxford Brookes University, UK Mr Michael K. Frimpong, MOKOF Consulting Ltd, Accra, Ghana Dr Eziyi Ibem. Covenant University, Nigeria Dr Ahmed Doko Ibrahim, Ahmadu Bello University, Nigeria Prof George Intsiful, KNUST, Kumasi, Ghana Dr Noah Karley, Anglia Ruskin University, UK Dr Wisdom Kwawu, University of the Witwatersrand, South Africa Dr Roine Leiringer, University of Hong Kong, Hong Kong Dr Patrick Manu, University of the West of England, UK Dr Jasper Mbachu, Massey University, New Zealand Dr Gabriel Nani, KNUST, Kumasi, Ghana A/Prof Immaculata Nwokoro, University of Lagos, Nigeria Prof D. R. Ogunsemi, Federal University of Technology, Akure, Nigeria Dr Martin Tuuli, Loughborough University, UK Prof Stella Zubairu, Federal University of Technology, Minna, Nigeria

The main responsibility of the WABER Committee is to provide the infrastructure and academic leadership for developing the WABER conference.

## CONTENTS

## SECTION 1: KEYNOTES

A research agenda for the built environment – George Ofori.	
Developing an academic career: what should you do, and how should you do it? - George	
Oferi	
Information and communication technology in construction - Koshy Varghese 5	\$
Some observations on 'doing' and 'writing' quality research - Roine Leiringer 7	t i
Design and adoption of innovative procurement systems in infrastructure delivery- Ron	
Watermeyer 11	

## SECTION 2: VOLUME 1 CONFERENCE PAPERS

A comparison of lightweight and heavyweight construction incorporating phase change materials for office buildings in a composite hot climate - Amina Batagarawa, Neveen Hamza, Steve Dudek and Ruqayyah Tukur	33
An assessment of the conformity of housing standards in the rising urban development Kaduna State - Zaki, Y.M., Suleman, N.E. and Teku, Y.	
An empirical study of the magnitude of construction claims in building projects - Akinradewo O. F., Ogunsemi D. R., Dada M. O. and Aje I. O.	61
An overview of the road infrastructure development in Ghana - Joseph Ignatius Teye Buertey, and Felix Atsrim, Stephen Kofi Asare	71
Analysis of budgets for physical infrastructure for public secondary schools - D. O. Mac Barango and I. Mbamali	87
Analysis of spatial inequality and urban poverty traps in Akure, Nigeria - Sogbon, Odunwole	105
Appraisal of health and safety management practices of construction SMEs in Abuja, Nigeria - Abdullateef A. Shittu, Ahmed D. Ibrahim, Yahaya M. Ibrahim & Kulomri J. Adogbo	121
Architects and interdisciplinary research: reflections from ethnographic and measured fieldwork - Joy Joshua Maina	131
Assessing the effects of unauthorized buildings in the Sekondi-Takoradi Metropolis of Ghana - Somiah, M. K., Cobbinah, J. F. and Osei-Poku, G.	145
Attrition of quantity surveying professionals in quantity surveying firms in Ghana - Awene, A. Emmanuel and Nani Gabriel	155
Bridging the urban-rural gap: key to sustainable development in Akure, Nigeria - Akinrinmade, Oluwayomi and Sogbon, Odunwole	169
Barriers to implementation of construction innovations and measures of mitigating the barriers - Arthur-Aidoo B. M., Aigbayboa C. O. and Thwala W. D.	se 183
Budgetary allocation to the housing sector and the impact on prices of some building materials - D. O. Mac Barango and A. A. Shittu	1934
Capacity building for Nigerian architectural educators - Abdullahi Abubakar and Ngha Ezekiel Suleman	i 209
Nigeria Iyanda, Oladime)	219
Comparative cost analysis of whil clauding materials ' D. O. Mate Balange	239
Conceptual cost contingency estimation model: a risk modelling approach - Joseph	255

XXXV

## BUDGETARY ALLOCATION TO THE HOUSING SECTOR AND THE IMPACT ON PRICES OF SOME BUILDING MATERIALS

### D. O. Mac-Barango<sup>1</sup> and A. A. Shittu<sup>2</sup>

Department of Quantity Surveying, Rivers State University of Science and Technology, Port Harcourt, Nigeria

Department of Quantity Surveying, Federal University of Technology, Minna, Nigeria

This research evaluates budgetary allocations to the housing sector and the impact on prices of some building materials. Using data obtained from Lokoja metropolis in (Kogi State) of Nigeria as well as the statistical technique of regression, set at 95% confidence level, it establishes as follows: significant relationships exist between the prices of (blocks, sand and cement) and the budget for housing sector, recording R-square values that were between (64.25-55.31)%. Further linear regression equations between the parameters of (% change in prices of block, sand and cement) and (the % changes in budgets for housing) were not however significant, recording R-square values that were between (0.37-3.27)%. Exponential transpositions of the linear equations were not significantly different from the initial ones. The research concludes that % increases in budgetary allocations to the housing sector do not account for the % increases in the prices of the materials. Other economic factors outside the tested parameters are likely to account for the changes in prices. The research recommends further studies which explore the influence of macroeconomic variables on the prices of building materials and budgetary allocations.

Keywords: budgetary allocation, building material, housing sector, price determinants

### INTRODUCTION

The sustenance and survival of public and private organization are based on efficient budgetary systems and allocations. Capital budgets in particular provide the means through which physical infrastructure developments are achieved. Adebayo (1981), has contended that budgets remain the main measure by which the essential resources of men and materials are articulated for the accomplishment of almost all government goals. Perhaps is it no exaggeration to say that budgeting is synonymous with management since both are concerned with systematic intelligent planning and control of resources. According to Umoren (1994), budgets

dumomacb@yahoo.com

<sup>&</sup>lt;sup>2</sup> aishatabdulahi2007@yahoo.com; funsho@futminna.edu.ng

Mac Barango, D. O. and Shittu, A. A. (2015) Budgetary allocation to the housing sector and the impact on prices of some building materials. In: Laryes, S. and Leiringer R. (Eds) Procs 6th West Africa Built Environment Research (WABER) Conference, 10-12 August 2015. Accra. Ghana, 193-208.

are plans for a given period on a proposed expenditure with clearly defined means for financing the expenditure. Buhari (1993) and Onwusonye (2010), have observed that physical infrastructure development by its nature is capital intensive and that budgetary allocations provide the financial means of meeting the capital intensive demands. Physical infrastructure development is beginning to be understood in terms of the housing stock and quality as well as the place of the housing subsector in national economy and development. Adeniyi (1985) has posited that shelter is second to food, in man's hierarchy of needs. UNDP (2010), has noted that housing is a universal basic need, and constitutes a key component of the economy of nations and that lack of it, is one of the worst forms of poverty. Aribigbola (2009), has opined that conceptual differences exist between housing and shelter, the concept of housing transcends shelter. Apochi and Achuenu (2002) headings provide an excellent basis for discussion on the constituents that makes up for good housing: water, adequate space. functional layout and the availability of amenities.

The housing subsector is however bedevilled by a plethora of problems. Mosaku (1997) and the National Housing Programme. NHP (1991) have identified acute shortages in stock and unsatisfactory quality conditions. These occurrences are attributable to futility of associated policies on past housing programmes; colonial, post-independence (1960-1979), the second republic (1979-1983) and the period (1991-2000). Olutah (2000), has also indicated that there were severe inadequacies in quantitative and qualitative terms. Asiodu (2001), reiterated that there were shortfalls in projected targets for housing units. Alufohai (2011), has observed that the Nigerian housing deficit is about 17 million units. The shortages according to Akumazi (2011) are put at about 16 million units. 720,000 units are required yearly to meet the millennium goal on housing. A gap of N56 million trillion existed for the estimated mortgage financing.

Ghana's statistical service (2000) and the local government desert (1999) cited in Yalley et-al (2010), indicated that Ghana, also suffers from acute shortage of housing and that the problem is not different from other developing countries. Statistics showed that the increases in the housing were unable to keep pace with an increase in population which was at a rate of 2.7 per annum.

The shortages in housing stock, according to Nwuba (2002) are mainly due to escalations in the prices of building materials. Alagidede (2012), has posited that the construction sector is one of the important sectors in any economy. It is a key barometer of the health of the economy because of its strong linkage to cyclical fluctuations in the economy. The construction sector is critical as government's policy of stimulating the economy works through spending on physical infrastructure. The sector can thus be used for governments counter cyclical macroeconomic policy Increasing the level of capital stock through improving physical assets in a recession would counter the effects of the fall in output, smooth economic cycles and put the economy in a steady state of growth.

Based upon guidance and revelations it would seem reasonable to postulate that distortions in macro-economic stability impacts on prices of goods and services. This in turn influences budgetary allocations by government for physical infrastructure development, the housing sector inclusive. There is therefore a need for these deficiencies that have been observed to be addressed for several reasons: The declarations of the first united nations centre for human settlement conference, habitat I (1976) held in Vancour, Canada and habitat II Istanbul, Turkey gave credence for the commitments of government, world over to address the problems associated with housing sector. There is a need for ambitious housing programme that requires concerted actions by all tiers of government, other public and private towards addressing, the shortages and dilapidated situations of housing (Asiodu, 2001). The housing/construction sector contributes a great to the gross domestic products (GDP), (Mogbo, 2001). Housing requires a great deal of capital outlay which beyond the capacity of the medium/low income groups (Akumazi 2011). There is a need to explore an emerging and prevailing public private initiative for housing procurement (Mogbo 2001 and Ibrahim 2011). The percentage contribution of Building Materials to total cost of building is between 50-60% (National Housing Policy 1991 and Mac-Barango 2003).

There is therefore an urgent need to understand through this research the influence of the prices of building materials on budgetary allocations and subsequently on the housing sector. This research begins to contribute to this agenda by undertaking a review on the elements of macro stability with a view to evaluating its impact on the prices of the selected building materials and consequentially on the budgetary allocations to the housing sector. This it is able to achieve through the appraisals of existing relationships between: Price regimes and budgetary allocation (ii) Percentage increases in the prices of the building materials (cement, sand and blocks) and the percentages in budgets for housing. The scope of the research is as follows: The location, Kogi State of Nigeria lies between Longitudes 7.56N and Latitudes 6.57E. Lokoja, the administrative headquarters is a conference town between two rivers, Niger and Benue (prominent ones in Africa). The conference status has enhanced its economic potentials. The following scope and assumptions define the limits and bounds within which the results of the research hold: The period of the study is between 2000-2007. The price regimes were obtained for prices of some common building materials (cement, sand and blocks). The assumptions are that prices obtained from vendors of building materials are true representations of prevailing situations. Prices are determined by the forces of demand and supply induced by macroeconomic elements. The structure of the paper is as follows: First it elucidates on issues and factors which influence macro-economic stability, this led to the formulation of other pertinent questions such as: Do fluctuations in prices lead to inflation. (ii) How do changes in prices influence budgetary regime. (iii) To what extent do changes in prices of building materials influence both the total as well as the capital budgetary allocations to the housing sector, under the period of the review. Second, it undertakes a review of related

literature on the links and interlinks between elements of macroeconomic stability, price fluctuations and budgetary regimes for the housing sector. It also draws from the results of previous works. Mogbo's research works (2001) on budgets for public utilities in Lagos State, Nigeria and the construction sector and economic growth of Nigeria (1981-1995) serve as relevant examples. Wali's (2005) research, establishes that there were significant relationships between, (i) the cost of sand as well as that of cement and budgets for housing. (ii) There were no significant relationships between annual variations in the cost of sand as well as that of cement and annual variations in budgets for housing in Niger state of Nigeria, within the period (1994-2004). Idiake's (2011) research establishes that increases in the pump of diesel (Ago), could be used to predict the prices of building materials and its effect on the construction industry. Third the paper summarizes methodology. Finally the research draws conclusion and offers recommendations.

### BUDGETARY ALLOCATION AND PHYSICAL INFRASTRUCTURE DEVELOPMENT

Financing of physical infrastructure for public housing sector is substantially through budgetary allocations. The budget is a management and analytic tool that aids in financial appropriations. The budget is a planned statement of expenditure and revenue as well a means of control within a period. According to Bozemann and Strauss man (1982) budgeting is an economic analytic process, which is between competing and often countervailing forces on issues of centralization and decentralization, autonomy and independence, macro and micro politics. Adetola (1999), reveals that at the micro economic level, the analytic process of budgeting is about converting of a company's plans and objectives into quantitative and monetary terms, which aids in the planning and control of income and expenditure. The analytic process of budgeting according to Umoren (1994) ensures that actual spending generally coincide quite closely with budgetary appropriations that is achieved through a plan of financial operations. Dikko (1999), elucidates that the analytic process of budgeting at the macro-economic level involves reviews of the impact of macro-economic variables of exchange rate, interest rates, duties and taxes, location peculiarities, population, land constraints, equipments' etc on the preparation of a proper realistic and useful capital estimates. According to Mogbo (2001), wrong appraisals of the constituents' during a budgeting exercise for infrastructure in the public sector, is a major cause of poor performance that arises from inadequate budgeting and that budgetary financing correlates with physical infrastructure. Anyadike (2002), also articulates reviews emphasizing that budgetary planning is a tool for rational allocation of financial resources and further reiterates that allocation exercise through the adoption of models from a good basis for the selective implementation of competing development programmes to achieve set objectives. Alagidede (2012) has observed that government can through its policies, either retard

or stimulate the economy. This it is able to achieve through spending on physical infrastructure. The pace and pattern of business investment in the construction sector is critical, the sector establishes a number of inter sectoral linkages of the economy and produces multiplier effects.

## BUDGETARY ALLOCATION, BUILDING PRICE DETERMINANTS AND THE HOUSING SECTOR

Budgetary allocations involve an analytic review process that translates the requirements and needs of the housing sector to financial and economic terms: Alagidede (2012), posits that the needs and requirement of the physical construction sector are labour, material and equipment which translate the techno-economic specifications produced, by the architectural, engineering and design services into concrete physical entities. Anyadike (2000), posits that a thorough analysis of constituents' of projects and their resources requirements form a good basis for budgetary allocation and also cautions that budgetary allocation should not be undertaken without appropriate plans for continuous funding to completion. Mogbo (2001), links inadequate budgeting by the public sector to the low level of implementation of infrastructural development and emphases that the poor performance is caused by budget deficit, there is therefore a need for the citizens to avoid unplanned spending especially those knowledgeable enough in the art of budgetary allocations. Ofereh (2006), asserts that uncompleted projects and alright abandonment are some of consequential effects which the lack of connectivity between the budget sizes and projects, they are expected to finance can cause. Issues on prices, quantity supplied, demand of materials, monetary and exchange rates policies on prices and their impact on budgets for future requirements are extensively reviewed by (Ayeni 1986, cited in Jagboro 1992). Mogbo's assertion (1992), forms an excellent basis for discussion on economic and financial issues and variables that should be considered as useful parameters that influence budgetary allocations and capital funding to the housing sector; Derived revenue, anticipated revenue, gross national product (GNP) and gross domestic product (GDP), the final cost/m2 of previous project cost, past final and initial construction cost and time trends, the population to be served, the percent and past trends of the population for housing stock. The National housing policy (1991), highlights an array of factors: which included the following: high demand for building materials, massive importation of building materials and scarcity of building materials as the causative factors that are responsible for the escalations and the upward trends in the price mechanism of building materials and construction cost. Nwuba (2002), articulates literature on the issues that led to the escalation in the continuous upward trends in prices of building materials. There is an excellent basis for undertaking a literature review in Ajanlekoko (1990), Nwuba (1994) and federal office of statistics FOS (1997) cited in Nwuba (2002), on issues connected with the impact of the structure adjustment (SAP), on the escalating costs of construction. Onibokun, 1990 cited in Nwuba (2002).

observes that it is the high cost of building materials and other inputs that slow down the rate of housing supply. Lilly and Wai's (2001) headings form an excellent basis for discussion of some other factors that are responsible for the upward trends in materials cost and their impact on economy; High demand for building materials relative to supply, instability of the economy and the regular increase in inflation. Yalley et-al (2010), have revealed from a survey on housing values conducted in Sekondi-takoradi metropolis, that population and prices of buildings, especially cement are factors affecting housing delivery. Issues concerning the interrelation between the economic variables, of prices of building materials and budgetary allocations are extensively reviewed elsewhere. See, for example, the assertion of Okongwu 1986 cited in Mogbo's (2001), on the budget as a fiscal instrument for the management and planning of an economy, and the inherent influence of oil market and foreign exchange regimes on budgeting. Wong (2008), Simonson (2008) and the bureau for labour statistics USA (2008) cited in Idiake (2011), also provide an excellent basis for review of the impact of the increases in the price of diesel (Ago) on the prices of building materials and by extension its effect of the Malaysian economy. Reasonable inferences could be drawn from Idiake's (2011), caution and advice to the Nigerian Government that fuel price hike policies should be implemented with restrain as to prevent rises in the prices of building materials. The advice draws from the Malaysian experience and the results of his research work which establishes significant correlations between increases in prices of diesel (Ago) and the prices of building materials in Nigeria (1990-2009). Mosaku, (1997), provides headings that explain the occurrence and consequences of inflationary trends: cost overrun, inability to meet output targets and reduction in effective demands. According to Nwuba (2004), shortages in housing supply, difficulties in forecasting and planning, frequent variations in contract prices are some of the consequent impacts of the upward trends in prices of building materials. Government can either stimulate the economy to growth or retardation through macro-economic policies. This it is able to achieve, according to Alagidele (2012), through policies which increase the level of capital stock in a recession or reduce spending on physical infrastructure to maintain smooth economic cycles. Hendershott et-al (2007) have stressed that lending at high interests, short payback period, inflation, multiple taxation and the escalating costs of materials and labour are impediments to the facilitation of access to decent affordable housing.

## PUBLIC PRIVATE INITIATIVES & BUDGETARY ALLOCATIONS

The adoption of public private initiatives provides an alternative option for infrastructure procurement. Mogbo (2001), has suggested that public private procurement models will minimize the burden of financial stress government face, arising from demands for increased budgetary allocations. Apochi and Achuenu's headings (2001), provide an excellent

basis for review of the various kinds of partnership that can be used in the provision of housing: Financial, site and service franching/concession (provision of services) partnership and build own operate partnerships. Public private initiatives provide alternative and comprehensive means of housing procurement. Kiwumulo 1996 cited in Lawal and Sanusi (2002), provides an excellent guidance of the components of a housing strategy in Uganda. These acts as an enabler for sustainable provision of housing following the government's inability to continualling meet the housing requirement. The procurement process for PPP projects varies according to the model that is used. Cartlidge (2009), provides headings for the current PPP models, and further reiterates that the private finance initiative, is the most widely used, most controversial and best known form of ppp, currently accounting for approximately 80% of all expenditure on ppp's in the UK construction sector. The attempts to contain the infrastructure deficits by immediate past and present governments at various levels/tiers in Nigeria encouraged the introduction of public- private partnerships (ppps) as a way of promoting active sector involvement in the provision of public infrastructure and services. (Ibrahim 2011).

### RESEARCH METHODS

The research analyzed data, that is collected through field survey it used statistical technique which forms the basis for inferential as well as descriptive analysis of parameters. The research adopts the technique of regression for the testing of the parameters of the established relationship which were between budgetary allocations to the housing sector as dependent (variables) and the prices of building materials of cement sand and blocks as independent (variables). Considerable research works in terms of literature review have been done on infrastructural development, however limited studies have adopted the same techniques for exploring relationships between resource allocations (budgetary) and economic trends, as this one. See, for example, the assertions of Mogbo (2001), Frank (2003) and Oforeh 2006 cited in Akintayo et-al (2011), on paucity of the researched field, as well as findings on the subject of budgetary financings which links infrastructural development to level of execution. Idiake (2003), adopts the technique of regression in establishing relationships between the Gross domestic product (GDP) and the rising prices of material and labour. Mac-Barango (2011), adopts it in establishing relationships between demographics and the prices of cement. A common observation of the parameters of the relationships of both studies is the existence of natural linearity between and amongst them. This condition provides an excellent basis in generic terms for the applicability of regression as an analytic technique. See, [Koutsonyiannis (1977), Lipsey (1983) and Cartlidge (2009)]. This research work however adopts regression technique as applied in previous ones which explored relationships of resources allocations of budgetary parameters and economic variables, which affected the level of infrastructural development, have direct bearing on the housing sector. See, for example.

Mogbo's research (1992), suggested parameters for allocating funds to the construction of housing unit also Madaki's work (2011) on mortgage funding for housing loans and the determinant demographic variables. This research work, therefore considers the technique very appropriate.

The research adopts both primary and secondary sources for the collection of data. The primary source was used to obtain data for the prices of the sampled building materials (cement, sand and blocks) from vendors in Lokoja, metropolis, Kogi State of Nigeria; for the period 1994-2004. Secondary source was used to collect data for the period (1994-2004), for the parameters of the budgetary allocations which included the total budget for the State, the total budget for the housing sector and the total capital budget, these were obtained from the ministry of planning and budget, Lokoja. The mean values of the parameters obtained for the period (1994-2004) for both the budgetary and the prices formed the basis for the analysis of the data. The research employs the statistical package for social sciences SPSS version 17.0, for the classification and analysis of data. Linear relationships were established from the tested parameters, which show the degree of correlation between the variables. Transpositions of the linear equations derived forms tested the parameters to their exponential formats. Quadratic and cubic were also made.

## PRESENTATION OF RESEARCH DATA, RESULTS AND DISCUSSION

Table 1: Raw data values of the budgetary allocations and the prices of the building materials.

	TOTAL BUDGET	HOUSING BUDGET	PERCENTAGE (%)	cost of 225mm block	cost of sand per M <sup>2</sup>	cost of centent per 50kg
1994	307,775,400,00	25.000.000.00	8.12	20	650	265
1995	679,704,615.00	40,300,000.00	5.93	25	680	390
1996	923,949,037.00	45.000,000.00	4.87	25	850	445
1997	943 195,298.00	54,750,000.00	7.10	28	945	460
1998	1.538,900,415.00	109.256 224 00	7.10	30	1200	480
1999	1,707.534,000.00	136,750.000.00	8.00	30	1450	500
2000	11,090,419,263.00	796,500.000.00	7.19	35	1750	550
2001	13.294.565.030.00	624.027,886.00	4.69	45	1800	700
2002	15,498,710,803.00	451,655,772.00	2.91	55	1950	950
2003	0.490, 126, 623.00	320,620,000,00	3.06	65	2250	1100
2004	5.336,534,305.00	1.642,000,000.00	10.71	70	2400	1500

Source: Ministry of budget and planning, Lokoja, Kogi State and market survey

200

Table 2: Presents the results of linear equations of the tested parameters. (the budgetary values and prices of building materials).

EXP	VARIABL	ES	RESULTS						
	X-AXIS		EGRESSION QUATION	H-BQ %	FTAB	Pvalve	FCAL	RMK	STRENGTH
i.	price of block	housing budget	y= 28 14 + 0.025x	55 <b>3</b> 1	11.14	0.09	5.12	eig	strong
2	price of ward	housing budget	y= 1051.73 + 1.00x	59.95	18.47	0.05	5.12	nig	strong
з	price of cem	ent budget	y= 441.30 +	0.56x 6-	1.25 10	.17 0.00	5.12	nig	strong
4	% change in p.block	% change h bud	<sup>1</sup> y= 12.43 · 0)	005x 1	00 0.0	07 0.5	5 5.12	not	nig wenk
5	% change in p sand	% change h.bud	i y= 12.81 + 0	0086) 1	27 0.3	0.60	5 12	not	nig weak
6	% change in p cem	% change h.bud	y= 17.01 + 0	0059/0	37 0 0	0.84	5 12	e not	nig weak

Source: Authors field survey and the ministry of budget and planning. Lokoja, Kogi State (Nigeria)

Tables 3: below shows the results of the established relationships between the tested parameters. Equations in Exponential formats.

S/N	Model	Variable		Regression	R-Su	Feel	For b	B	for any	
	model	Y	X	equation	n-34	Fcal	Fiab	Pvalve	Strength	Remark
L	Quadrati c	Price of black	Housing budget	Y= 25 60 +0.04x +1.13x <sup>2</sup> x 10 <sup>4</sup>	58.21	5.57	4.46	0.08	Strong	egnificant
2	Cutter	Price of block	Housing budget	Y= 12 86 + 0.24x - 0.0004x <sup>9</sup> - 1.69x <sup>3</sup> x 10 7	92.96	30.82	4.35	0.00	very	significant
8	Quadrati c	Price of sand	Housing budget	Y= 838.55 +2.46x -0.000948x*	73.65	11.18	4.46	0.01	Very Strong	significant
4	Cubie	Price of sand	Housing budget	Y= 444 35 + 8.54x - 0.013x <sup>2</sup> +5.23x <sup>2</sup> x 10 <sup>4</sup>	96.08	57.11	4.35	0.00	wery	senificant
5	Quedrati t	Prise of cemen t	Housing budget	Y= 426 15 =0.66a =6.7a* = 10=	64 49	7 26	4 46	0 02	Strong	significant
1	Cutric	Prim of cemen I	Housing budget	Y ~ 180 84 + 4 44x 0 0076x <sup>+</sup> + 3 25x <sup>+</sup> x 10~	94.66	41 35	4.35	0.00	very strong	significant

Source: Values of raw data from Field survey and ministry of budget and planning.

Table 4: below shows the results of the regression analysis between the percentage changes in the prices of block/No, sand/m3 and cement/50kg versus the percentage changes in budgetary allocations to housing.

Mac-Barango and Shittu

S/Ne Ma	e Model	e Model			Variable	÷	Regression	R2 %	F	F	Р	Strength	Remarks
			Y X equation			Cal	Tab	value	Strongen	nemarka			
1		Linear		% chan in Prio of block		¥≈ 12.43 -0.005x	1.00	0.07	6.12	0.85	weak	not significant	
2		Quadrat	ne	% chan in Price of block	ia Hausin	Y= 13.34 0.108x +0.00023x2	14.63	0.69	4.46	0.53	weak	not aignißcant	
3.	Cu	bic		change Price of ck	% change in Housing budget	Y= 13.04 -0.159x + 0.00079x - 9.75 x 10x <sup>-1</sup>	20.30	0.59	4.3	5 0.64	wenk	not significant	
4.	Lin	ear		shange Price of id	% change in Housing budget	Y= 12.81 + 0.0086x	3.27	0.30	5.13	0.60	weak	not significan	
5	Qua	idratic		hange Price of d	% change in Housing budget	Y= 12.38 + 0.0576x	7.89	0.34	4.46	6 0.72	weak	not significan	
	Cub	ic			% change in Housing budget	Y= 12.91 + 0.15 - 0.0011 + 1.75x <sup>3</sup> x 10 <sup>41</sup>	35.00	1.27	4.36	0.36	weak	not significan	
	Line			rice of	% change in Housing budget	Y= 17.01 + 0.0059x	0.37	0.03	5.12	0.86	Weak	not significan	
	Quad	tratic		rice of	% change in Housing budget	Y= 16.66 + 0.0458 - 8.95 10 <sup>-5</sup>	1.12	0.05	4.46	1.00	Weak	not significan	
0	Cubic	÷ 1		rice of 1	% change in Housing tudget	Y= 15.95 - 0.078 + 0.0013x <sup>2</sup> - 2.34x <sup>3</sup> x 10 <sup>+</sup>	12.76	0.34	4.35	0.80	Weak	not ≢ignifican	

## DESCRIPTIVE ANALYSIS

Figures (1-2) show the interrelationships between the parameters tested (i) The percentage contribution of housing budget to the total state budget and (ii) the budgetary allocation to the housing sector and the price trends of block, sand and cement over the research period (1994-2004). The charts indicate that years 2004 and 2002 recorded the highest and lowest budgetary allocation to the housing sector respectively. The interrelationship between the price trends of the building materials (block, sand and cement) and the budgetary allocation to the housing sector established the same trends; a gradual and steady trend from the year 1994 to 2000. The prices maintained sharper increases from the years 2000 to 2004, the budgetary allocations however dropped from 2000, and had a sharp decrease until 2003 and a sharp increase in 2004.

## DISCUSSIONS OF THE RESEARCH FINDINGS

The research establishes (1) equations of relationships between (a) the budgetary allocations to housing sector and the prices of block, sand and cement within the research period. (b) Relationships between the percentage (%) changes in budgetary allocations to the housing sector and the percentage (%) changes in the prices of block, sand and cement within the research period (2)The linear equations of GROUP A relationships (see table 1) are in the form: (a) y = 28.14 + 0.025x, (b) y = 1051.73 + 1.00x, (c) y = 441.30 + 0.56x for budgetary allocation to the housing sector and the prices of block, sand and cement respectively. (3) The linear equations of the Group B relationships (see table 4) are in the form: (a) y = 12.43 -0.005x. (b) y = 12.81 + 0.008x. (c) y = 17.01 + 0.0059x for % changes in budgetary allocations to housing sector and % changes in the prices of block, sand and cement respectively. (4) All the Group (A) equations indicated positive relationships between the parameters, whilst group (B), equations indicated either positive or negative relationships between the parameters. (5)The R-sqaure values of the equations indicated values that were between (0.37-64.25), for Group A, equations all indicated positive correlations between the parameters. All Group B equations indicated negative correlation between the parameters. The equations derived from Group A relationships (that is between the parameters of budgetary allocations and (the prices of the block, sand and cement) were all strong & significant, while the equations of Group B, relationships, between the parameters of % changes in the prices of block, sand and cement and % changes in budgetary allocations, were weak and not significant. (6)The transpositions of the linear regressions equations to exponential formats, quadratic and cubic did not yield results that showed significant departure from the linear equations. (7) The derived linear equations, of the Group A, relationships (i.e. between the prices of block, cement, sand and budgetary allocations) have good predictive functions. The budgetary allocations to the housing sector can be predicted using values of the prices of the building materials. The predictive functions of the Group B, relationships were however all weak. Percentage changes (%), in prices of block, sand and cement cannot be used to predict budgetary allocations to the housing sector. Generally the values of the observed relationships from fig (1), see appendices maintained upward and downward trends in same directions, these trends were intandem with the inferential statistics of tested parameters. Increases in prices should ordinarily have corresponding increases in budgetary allocations. The interrelationship between the % changes in the budgetary allocations in the prices of the materials and % changes in the budgetary allocations for the housing sector, from fig (2), see appendices however showed haphazard trends, recording sharp falls and rises over the years. Generally, the rise and fall trends of the parameters were in the opposite directions this trend is intandem with the results of the established inferential linear equations of these parameters, which established that there were no significant relationships between %

203

changes in prices of the building materials and % changes in budgetary allocations.

#### CONCLUSION

The research concludes that housing plays a pivotal role in physical infrastructure development of an economy. There exist inadequacies in the quantity and quality of housing relative to demand. Research concluded that budgetary allocation to housing does not affect the prices of the building materials (block, sand and cement); increases in budgetary allocations to the housing sector are not responsible for the observed increases in prices and consequent shortages in housing stock. % changes in housing budgetary allocations are not likely to lead to % changes in prices of the building materials. Other economic variables (rather than increases in budgetary allocations) could be responsible for such increases in prices of these materials. Based on the results and conclusions drawn, the research recommends further exploratory study on relationships between (i) budgetary allocations to other sectors and the prices of building materials (ii) Budgetary allocations to the housing sector, demographics and other economic variables. The results of this research are in agreement with those of Wali (2005), which also established that increases in prices of sand and cement, should ordinarily lead to increases in budgetary allocation. The results of Idiake's research (2011), is also suggestive that increases in prices irrespective of the causative factors could lead to distortions in macroeconomic stability and consequently increases in budgetary construction.

#### REFERENCES


- Adebayo (1981). Principles and Practice of Public Administration in Nigeria. Ibadan Spectrum books. Pp 154-165.
- Adeniyi, E. O. (1985). Housing in National Development. Onibokun, P. (Eds) In book of readings. Published by the Nigerian Institute of Social & Economic Research. (NISER) Ibadan. P 90.
- Agyepony S, Leiringer R and Hughes W. (Eds). In construction in West Africa. West Africa Built Environment Research (WABER) Conference and EPP book Service Ltd. (P 13-15).
- Akintayo O, Jagboro G.O and Olusola B.S (2011) "An evaluation of the trend of Budgetary Allocations for Infrastructural Development in Osun State, South Western Nigeria. In: Laryea S, Leiringer R and Hughes W (EDS). Procs West African Built environment Research (WABER) conference, 19-21 July, Accra Ghana. Pp. 105-117

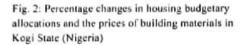
- Akumazi, M (2011). "Affordable Housing Development in Nigeria: A Micro-Analysis of Modern Housing Estates". In: Moneke, G.O and Osuji E (Eds). Process of the 1st annual Building and construction Economic round-table (BCERTI). Setting agenda for Nigeria's Economic Development through the Building and Construction Sector. June 14-16. Quantity surveyors Registration Board of Nigeria (QSRBN).
- Alagidede, P (2012). The economy and the construction sector in West Africa. Laryea S, Agypepong S, Leiringer R and Hughes W. (eds): In construction in West Africa. West Africa built environment resreach. (WABER Conference) and EPP book service Ltd. Pp 13-15.
- Alufohia, A (2011): "Excerpts of Goodwill" In: Moneke, G.O and Osuji, E. process of the 1st annual Building and Construction Economic round-table (BCERT 1). Setting agenda for Nigeria's Economic development through the Building and Construction Sector. June. Pp (14-15).
- Anyadike, E (2002): "Towards an elegant model for efficient allocation of resources". Text of paper presented in the 20th biennial conference of the Nigerian institute of quantity surveyors. Theme: building the blocks of national development, challenges, conflicts and prospects. October 30-Nov. 2. Oba akenzua cultural complex. Benin city. P 6.
- Apochi, O and Achuenu, E (2001). "Appraisal of Housing policies and programmes and the use of partnership in the provison of housing in Nigeria". Nigerian Journal of Construction and Management (NJCTM) Vol. (1). PP 78-87
- Asiodu, I.P.C. (2001). "The place of Housing in Nigerian Economic and social Developemnt." The Quantity Surveyor Vol 35: No 2 PP 2-7
- Bozeman, B and Straussman, J (1982). Strinking Budgets and the Shrinkage of Budget Theory. PAR November/December, P50
- Buhari, A.L (1993). Straight to the Point. Ican/polytechnic finance" peat, Marwick and Ogunde consultants. Lagos Nigeria.
- Cartlidge, D (2009). Quantity surveyor's pocket book. First edition. Butter worth Heinemann elsevir. New York, oxford. Tokyo. P230
- Dikko, W. A (1999): Budgetary Planning for Capital Projects. An overview. Paper Presentation. The Quantity Surveyors Workshop Abuja. August. P9
- Habitat I. report (1976): United Nations Centre for Human settlement, Vancour, Canada.
- Habitat II, Report (1996), United nations Centre for human settlement, Istanbul Turkey
- Hendershott, P.H and Villian, K.E (2007). Regulation and Reform of the Housing Finance System. Eight edition. The American Enterprise Institute for public policy research. Washington, D.C USA P 3
- Ibrahim A.D (2011). "Developing a vibrant construction in Nigeria. Issues, strategies and challenges: In: Moneke, G.O and Osuji E (EDs). Procs of the 1st annual Building and Construction Economic round-Table (BCERTI). Setting agends for Nigeria's Economic Development through the Building and Construction sector. June 14 and 15. Organized by Quantity surveyors registration board of Nigeria. PP 89-100

- Idiake, J.E (2003) "Analysis of budgets for public secondary schools in Oyo State, Nigeria (1992-1999)". Journal of Science, Technology and Management Education (JOSTMED), Vol 6: (1) PP 123-129
- Idiake, J.E (2011), "Diesel (Ago) pump price increase and the prices of selected Building materials in Nigeria 1990-2009". In: Laryea, S. Leiringer, R and Hughes, W (Eds) proce West Africa Built Environment Research (WABER) conference, 19-21 July 2011, Accra Ghana 325.333
- Jagboro, G.O (1992). "The role of professionals in the choice and utilization of local building materials in Nigeria. The Nigeria Quantity Surveyors. Vol. 14, PP 22-27
- Koutsonyiannis, M (1977). Theory of Economics. Second Edition. Longman Publishers Limited. Singapore P. (124-128)
- Lawal, P.O and Saanusi, Y.A (2002). "Enabling housing Strategy and Self-help in Minna". The Quantity Surveyor, 41:4 PP (8-12)
- Lilly, M.T and Wai, J.J (2001)," Development and Manufacture of Roofing Tiles using Local available Raw Materials". The Quantity surveyor. Vol 35:2 PP (14-19)
- Mac-Barango, D.O (2003) "Bungalow Building Construction and the Environment" (using Resources cost profile in solving problems)". The quantity surveyor Vol 45 (1) PP 26
- Mac-Barango, D.O. (2003). "Productivity study for block work in housing construction". Journal of science, technology and Mathematics Education. (JOSTMED). Vol 6: (1) PP 131-137
- Madawaki, M.N (2012)." Cost check procedure for verifying the Appropriateness of loans for Housing" In Nigeria. In Laryea S. Agyepong S.A. Leiringer, R and Hughes W (Eds). Procs 4th West Africa Built Environment research (WABER) conference, 24-26 july 2012. Abuja Nigeria 831-844
- Mogbo T.C (1992), "Time and cost relationships of Public Housing Construction in Northern Nigeria". Unpublished P.h.D. (Construction Management) thesis submitted to the school of post graduate studies. Ahmadu Bello University, Zaria, Nigeria.
- Mogbo, T.C (2001). "Review of budgets for public utilities in Lagos State. Nigeria 1989-1998. The Quantity Surveyor Vol 36:233 PP (18-20)
- Mogbo, T.C (2001). The Construction Sector and the Economic Growth of Nigeria, 1981-1995. The Quantity Surveyor Vol 35:2 PP (8-13)
- Mosaku, T.O (1997). "The logistics of adequate housing provision in Nigeria". Environ. Journal of Environmental studies. 1(1) PP 80-86
- Nwuba C.C (2004). "An analysis of housing construction costs Trends in Nigeria (1986-2002). "The Quantity Surveyor. 47(6). PP 4-9
- Oforeh, E.C (2006). "The Nigerian Institute of Quantity Surveyor as an agent of development" paper presented at the 22nd Biennial conference and general meeting of the Nigerian institute of Quantity surveyors 22-25 Now at view hotel, Calabar, Nigeria.

- Olotuah, A.O (2000). "The challenges of housing in Nigeria". In Akinbamijo, O.B., Fawehinmi, A.B. Ogunsemi, D.R and Olotuah, A. (Eds). Effective housing in the 21st century Nigeria. Akure Nigeria. The Environmental forum PP 168-179.
- Owusonye, S.I (2010). Sustaining Good Governance through Infrastructure Procurement and Development in Nigeria. Text of paper on a 2-day workshop on Good Governance and procurement. The conflict. The Quantity Surveyors approach at Beverly Hills hotel, Port-Harcourt. Organized by the Nigerian Institute of Quantity Surveyors Rivers State Chapter (November 2010) PP 3-5
- The National housing Policy for Nigeria. (1991). Federal Ministry of works and Housing, Lagos.
- Umoren, E.E. (1994). Principles and practices of Local Government. Afab Education Book Jos, Nigeria.
- UNDP (2010): Human development report Palgrave Macmillian P 229
- Wali, N. I. (2005). The relationship between budgetary allocation to housing and the cost of hollow sandcrete block in Niger State (1994-2004). Unpublished Thesis. Department of Quantity Surveying, Federal University of Technology, Minna, Nigeria.
- Yalley, PP, Cobbinah J.F and Kwaw P.K (2010). Land and housing values and their effect on housing Delivery in Sekondi-Takoradi metropolis, Ghana. In Laryea S, Leringer, R and Hughes W (Eds). Procs West Africa built Environment Research (WABER) conference, 27-28 July 2010 Accra Ghana, 403-411

### APPENDICES








Fig. 1: Budgetary allocations for housing and the prices of building materials in Kogi State (Nigeria)